

Evaluation of EU support to the transport sector in Africa 2005-2013

Final Report Volume 5, project inventory June 2016

Evaluation carried out on behalf of the European Commission

International Cooperation and Development EuropeAid











Consortium composed of ECDPM, Ecorys, Lattanzio, Mokoro and Particip Leader of the Consortium: Ecorys

# Framework Contract Lot 1: Multi-country evaluation studies of economic sectors/themes of EC external cooperation Specific Contract N°2013/330827

## Evaluation of EU Support to the Transport Sector in Africa 2005 – 2013

This evaluation was commissioned by the Evaluation Unit of the Directorate General for International Cooperation and Development – EuropeAid (European Commission)

Evaluation Team

John Clifton (Team Leader)

Klaus Broersma

Max Hennion

Basile Keita

Mark Watson

Project Director: Martin van der Linde Project Manager: Michiel Modijefsky Management assistant: Kim Groenewegen

The opinions expressed in this document represent the authors' points of view, which are not necessarily shared by the European Commission or the authorities of the countries involved.

© cover picture rights



This evaluation has been carried out by:

ECORYS Nederland B.V. Watermanweg 44 3067 GG Rotterdam

P.O. Box 4175 3006 AD Rotterdam The Netherlands

T +31 (0)10 453 88 00 F +31 (0)10 453 07 68 E netherlands@ecorys.com Registration no. 24316726

W www.ecorys.nl

## **Table of Contents**

| Annex 5.1. Maps of African Transport Corridors   | 7  |
|--|----|
| Annex 5.2. Inventory of EU funded transport sector projects in Africa  | 12 |
| Annex 5.3. Financing Decisions and contracted and paid amounts of EU support to the transport sector in Africa in the period 2005-2013 (in '000 of Euros). | 29 |

## **List of Acronyms**

AITF Africa Infrastructure Trust Fund

CRIS Common RELEX Information System

CSP Country Strategy Paper

DAC Development Assistance Committee (OECD)

EC European Commission

ECOWAS Economic Community Of West African States

EDF European Development Fund

EU European Union

LAPSSET Lamu Port Southern Sudan-Ethiopia Transport

MEDA Euro-Mediterranean Partnership

NSAPVD Non-State Actors and Local Authorities in Development

NIF Neighbourhood Investment Facility

NIP National Indicative Programme

SADC Southern African Development Community

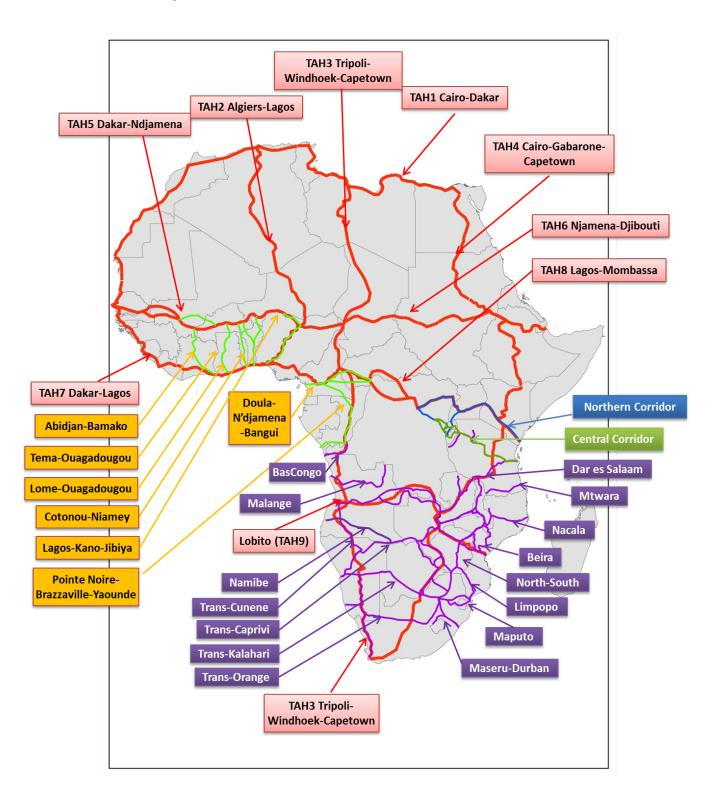
SBS Sector Budget Support

SPSP Sector Programme Support Project

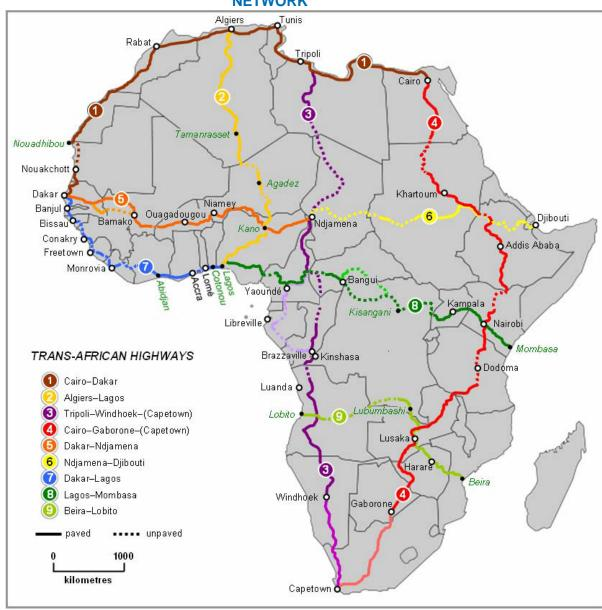
STABEX Stabilisation of export earnings

## **Annex 5.1. Maps of African Transport Corridors**

Map 1. THE MAIN TRANSPORT CORRIDORS IN AFRICA



## MAP 2: THE TRANS-AFRICAN HIGHWAY (TAH) NETWORK



8

**MAP 3: MAP OF AFRICA** NEIGHBOURHOOD SOUTH AND ACP COUNTRIES **Neighbourhood South** countries Morocco Egypt, Tunisia, Morocco Libya Egypt Mauritania Cape Verde Niger Mati Sudan Senegal Chad Gambia Djibouti Comoros - Malawi Madagascar Zambia **ACP** Mauritius amibia countries South Africa

**MAP 4: TRANSPORT CORRIDORS IN WEST-AFRICA** 



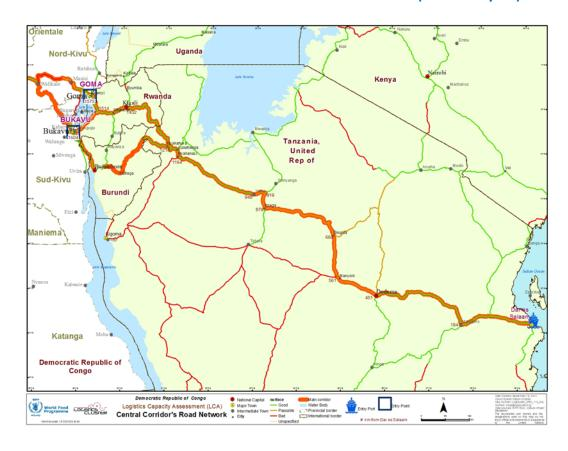
#### **MAP 5: SADC TRANSPORT CORRIDORS**



#### MAP 6: TRANSPORT CORRIDORS IN EAST AFRICA (northern part)



MAP 7: TRANSPORT CORRIDORS IN EAST AFRICA (southern part)



## Annex 5.2. Inventory of EU funded transport sector projects in Africa

#### 1. Introduction

This section presents the inventory of the Commission's interventions in support of the transport sector in African countries over the period 2005-2013.

The aim of this analysis is to:

- provide an overview of the EU funded transport sector in Africa and its evolution over the period 2005-2103;
- provide back ground on the aid strategy that has been adopted;
- support the design of the Transport Sector Evaluation and the Evaluation Questions.

Three different types of support to the transport sector can be distinguished:

- direct support consisting of interventions that directly and entirely target the transport sector via projects and contributions to transport sector related trust funds;
- transport Sector Budget Support;
- indirect support via General Budget Support having transport sector performance indicators.

### 2. Methodology applied for the inventory

The inventory has been prepared using a stepwise approach, collecting data from various sources (phase 1) that was subsequently filtered and categorised to allow further analysis for the purpose of this evaluation (phase 2).

#### 2.1. Phase 1 – establishing a longlist of interventions in the transport sector in Africa

The primary source for identifying the EC's direct support to the transport sector during 2005-2013 was the European Commission's Common RELEX Information System (CRIS). The inventory of all EU funded interventions in CRIS is useful to get a clear and comprehensive picture of the funds actually contracted and paid in the context of EC's cooperation with African countries.

Data has been collected from CRIS<sup>1</sup> listing all interventions with a visa signature date up until 2013 by:

- 1. Carrying out a country-by-country (Benefiting Zone = country) search for each African country on DAC codes referring to transport (2110...) for EDF and MEDA/ENPI;
- Carrying out a similar search as described above, but now for all regions (Benefiting Zone = region) that are partly or entirely covered by the African continent;
- 3. Carrying out a country-by-country search by Budget Domain for each African country for the following contracting domains:
  - MED, ENPI; ENI
  - DCI-SUCRE; SUCRE
  - BAN (Bananas)
  - IFS; IFS-RRM

The data was extracted between March 2014 and June 2014.



12

The resulting list of interventions was screened contract-by-contract to identify interventions in the transport sector.

- 4. Carrying out a country-by-country search for each African country by a selection of DAC codes that do not refer to the transport sector, being:
  - Rural development (43040)
  - Agro-industries (32161)
  - Public sector policy and administrative management (15110)

The resulting list of interventions was screened to identify contracts that relate to the transport sector.

- 5. Cross-referencing the interventions identified in step 1-4 to combine into a long list of interventions in the transport sector in Africa
- 6. In addition to the steps mentioned above, a country-by-country search has been performed for each African country using a selection of DAC codes that relate to budget support (51000, 51010 and 53020) to identify countries receiving budget support.

Furthermore, CRIS data has also been complemented and cross-checked by information obtained from other sources, such as:

- information from previous evaluation reports of EC assistance to specific countries;
- a review of information in Country Strategy Papers and annual reports on the European Community's Development Policy and the Implementation of External Assistance;
- additional data on projects funded by the Neighbourhood Investment Facility (NIF) and the EU-Africa Infrastructure Trust Fund (AITF).

The overall result of the above mentioned steps was a longlist of interventions in the transport sector in Africa in the past 15 years that was assessed and categorised in phase 2.

#### 2.2. Phase 2 – final selection and further categorising relevant interventions evaluation

The long list of interventions that resulted from phase 1 has been "cleaned" to leave interventions relevant to the evaluation of EU support to the transport sector in Africa 2005-2013. This was done by filtering out all contracts:

- not related to transport (210 DAC-code);
- with final date of implementation before 2005;
- with final date of implementation not indicated AND contract closing date before 2005;
- being contracted after 2013;
- with committed AND paid amounts of zero Euros;
- with final date of implementation after 2005 AND start of activities before 2005 AND less than 30% of the duration between activity start and final date of implementation after 01-01-2005.

The resulting inventory includes 394 Financing Decisions under which 1813 contracts have been signed, benefitting 47 partner countries in Africa.

## 3. Evolution of the Commission's direct support to the transport sector in Africa

Between 2005 and 2013, the total contracted amount of the EU support to transport sector development in Africa amounted to about € 6 billion, while the total paid amounts added up to about € 4.8 billion². These amounts refer to 394 Financing Decisions under which 1813 contracts have been signed, benefitting 47 partner countries in Africa.

Including contracted and paid amounts in 2013 and 2014 of projects still being implemented after 01/01/2005.

Figure 1 presents the evolution of the EU funds contracted annually from 2005 to 2013 and the paid annual amounts from 2010 to 20133. The annual contracted amounts increased from about €421 million in 2005 to €878 million in 2010 followed by a decline to €414 million in 2013. The paid annual amounts have decreased steadily from €712 million in 2010 (the year when the coherent registration of paid annual amounts in CRIS started) to €436 mln in 2013.

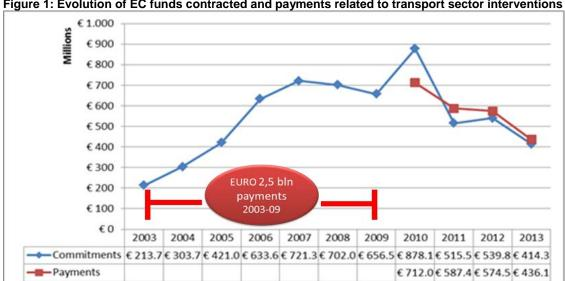


Figure 1: Evolution of EC funds contracted and payments related to transport sector interventions

Source: based on data extracted from CRIS in March - June 2014.

Note 1: commitments = contracted amounts.

Note 2: Contracted and paid amounts in 2003 and 2004 refer only to projects still being implemented after 01/01/2005.

As the following two sections illustrate, the relative peaks in contracted amounts in 2007 and 2010 coincide with the EDF cycles, in the sense that in those years respectively EDF-9 and EDF-10 were two to three years into their programming cycle (and thus on full steam').

## 4. Breakdown per budget domain

The EU funds contracted for transport sector support in Africa came from a variety of budget domains, of which the EDF was the most important one. In total 1695 contracts were financed from the EDF budget domain, with a total amount of some 5,530 million Euro, representing by far the largest share (>90%) of the EU transport sector support in Africa between 2005 and 2013<sup>4</sup>.

The second most frequently used budget domain was Sucre<sup>5</sup> (DCI-Sucre and Sucre). In total Sucre funded 66 contracts in the transport sector; however the total contracted amount of these projects accounts for less than 2.5% of the total contracted amount.

In North Africa respectively 27 and 35 contracts have been funded with resources from ENPI-South and MED. As illustrated in the figure below, some 373 million Euros has been spent in North Africa, about 6% of the total contracted EU funds for the transport sector in Africa.

CRIS does not provide information on the paid annual amounts prior to 2010. There are only data on aggregated payments up to and including 2009.

It is noted that Stabex transfers are part of EDF disbursements. The identification of projects and programmes funded by Stabex is notoriously difficult because of the absence of available documentation in CRIS and in headquarters.

Sucre will hereafter refer to both Sucre and DCI-Sucre

Transport support contracts have also, to a smaller extent, been funded under other budget domains including Instrument for Stability (IfS; 10 projects), Banana support programme (BAN; 3 projects), DCI-NSAPVD (2 projects) and ADM-Multi (1 project). Total funding from these domains account for less than 0.5% of the total funds committed by the EU. Funding for the transport sector has also been provided through the African Infrastructure Trust Fund (AITF) and the Neighbourhood Investment Facility (NIF).

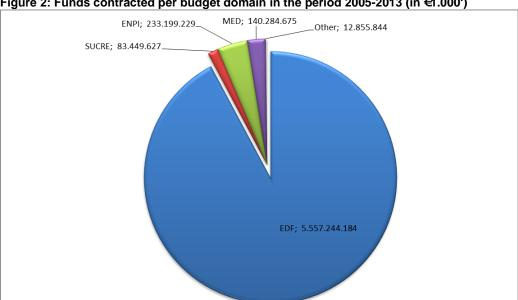


Figure 2: Funds contracted per budget domain in the period 2005-2013 (in €1.000')

Source: based on data extracted from CRIS in March – June 2014.

Note 1: Figures include also contracted and paid amounts in 2003 and 2004 of projects still being implemented after 01/01/2005.

## 5. EDF cycle analysis

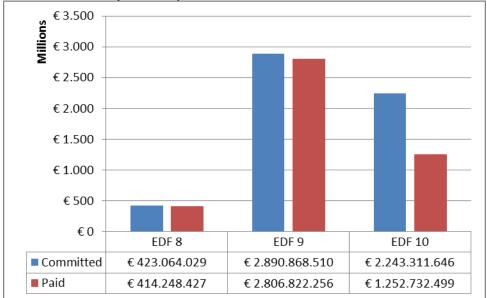
The EDF budget domain consists of three different EDF cycles: EDF 8, 9 and 10. Additionally, in our research in the CRIS database we also came across a handful of funding decisions that were classified under both EDF 8 and 9 cycles or both EDF 9 and 10 cycles. In the analysis in this section, we have grouped these Funding Decisions under the first mentioned EDF, assuming that the second mentioned Funding Decisions concerned a topping up of the first one.

The following figures show the breakdown of contracted and paid amounts per cycle of EDF<sup>6</sup>. Figure 3 shows that out of the total contracted value of EDF being part of the inventory (€ 5.5 billion), an amount of € 0.4 billion originated from EDF 8, € 2.9 million from EDF 9 and € 2.2 billion from EDF 10. Similar figures are presented in the figure as regards the paid amounts. It should be noted that these figures do not include all transport sector related Financing Decisions funded by those EDF cycles, but only those that comply with the criteria mentioned in section 2.2 here above.

EDF 8 logically stands for a smaller part of the contracted and paid funds within the examined timeframe given the cleaning criteria used, which led to the removal of contracts with a final date of contract before 2005.

To be clear, the figure does not compare contracted and paid amounts of each cycle of EDF. It shows the shares of the total contracted and paid amounts for each cycle of EDF.

Figure 3: Total contracted and paid amounts from EDF of the Financing Decisions being part of this inventory over the period 2005-2013



Source: based on data extracted from CRIS in March – June 2014.

Note 1: committed = contracted amount

Note 2: Figures include also contracted and paid amounts in 2003 and 2004 of projects still being implemented after 01/01/2005.

Figure 4 shows how the contracted amounts shown in figure 3 varied annually between 2003 and 2013. It shows the clear peaks in contracted amounts in 2007 for EDF 9 and in 2010 EDF 10, when both EDFs were two to three years into their programming cycle.

Furthermore it is noted that negative amounts appear for contracted amounts in 2012 and 2013 under EDF 8. In those years, the decommitments of contracted amounts related to projects funded under EDF 8 were larger than the contracted amounts under EDF8.

Figure 4: Commitment of funds to the transport sector in Africa 2005-2013 under EDF 800 **Euro Millions** 700 600 500 400 300 200 100 '03 '04 '05 '06 '07 '08 '09 '10 '11 '12 -100 -EDF 8 ----EDF 9 → EDF 10

Source: based on data extracted from CRIS in March – June 2014.

Note 1: Figures include also contracted and paid amounts in 2003 and 2004 of projects still being implemented after 01/01/2005.

#### 6. Modifications of contracted amounts

The figure below gives an indication of the level of modification of contracted amounts during the evaluation period by topping-up original budgets or decommitting part of the funds of the original budget.

It shows that some 40 percent of the contracts did not have any modification of the original budget. Furthermore, it shows that it is quite common that funds are decommitted. Funds are decommitted in case of almost 40 percent of the contracts, of which almost 30 percent have decommitments of more than 25 percent of the initial budget.

The budgets of about 20 percent of the contracts have been topped up. In 40 percent of these cases the additional budget was more than 25 percent of the initial budget.

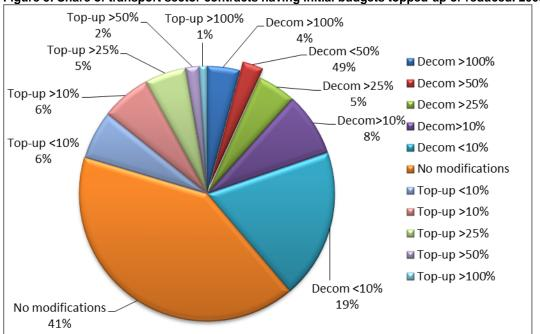


Figure 5: Share of transport sector contracts having initial budgets topped-up or reduced. 2005-2013

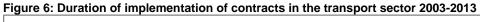
Source: based on data extracted from CRIS in March – June 2014.

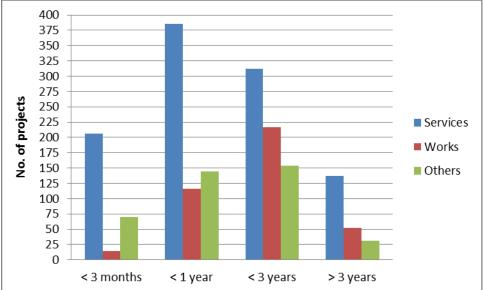
Note 1: Decom = decommitment of part of the initial budget.

Note 2: Figures include also contracted and paid amounts in 2003 and 2004 of projects still being implemented after 01/01/2005.

## 7. Average duration of contract implementation

Figure 6 shows that the majority of the 1839 contracts implemented during the evaluation period had an implementation period of one to three years.



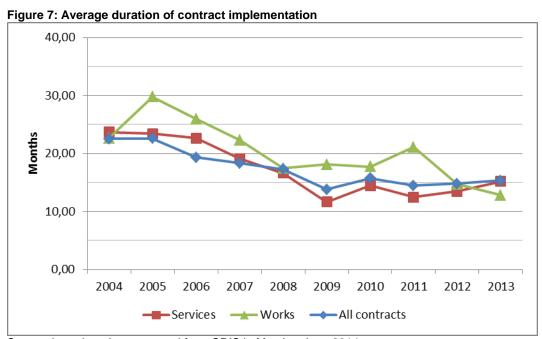


Source: based on data extracted from CRIS in March – June 2014.

Note: Implementation period is period between contract signature date and contract closing date as mentioned in CRIS, or expected end date in case contract activities were not yet finished.

Figure 7 shows how the average implementation time of contract activities has reduced between 2004 and 2013 from 23 months in 2004 to 15 months in 2013. The reduction in implementation time of contract activities is largest for works contracts. Whereas the implementation of works contracts contracted in 2004 required 23 months on average, this period has reduced to just less than 13 months on average for works contracted in 2013. For contracts for services this period reduced from 24 months in 2004 to some 15 months in 2013.

The analysis is based on all contracts, thus including contracts of which contract activities had not yet finished and contracts were thus not yet closed by the end of 2013. For those contracts the expected closing date was used. Part of the above mentioned downward trend might be explained by the fact that towards the end of the 2005-2013 period, more projects were not yet actually closed while those projects had a relatively shorter expected duration due to (too) optimistic forecasts of end dates of those projects.



Source: based on data extracted from CRIS in March – June 2014.

### 8. Transport support contracts per category

EU's data base (CRIS) distinguishes 7 categories of transport projects and contracts. When assessing the distribution of contracted funds per transport project category (see figure 8), the dominance of road transport is clearly visible. About 83% (€ 4.992 mln) of the total contracted funds concerns road transport projects. The second largest transport project category in terms of contracted funds is transport policy and administrative management, accounting for about 10% (€ 593 mln) of total contracted funds. Rail transport is following with 3% (€ 173 mln) while water and air transport only concern approximately 1% of the contracted funds (€ 57 mln and € 69 mln respectively). It should be noted that 82 transport support contracts have been listed under the non-transport code of "public sector policy and administrative management" and account for about 0.5% of the total amount of contracted funds. The "others"category accounts for the remaining 1.5% (approx. € 90 mln) of the contracted funds.

Out of a total of 1813 contracts, 1181 concern road transport, while there are respectively 41, 46 and 51 contracts related to rail, water and air transport. Additionally, a total of 331 and 82 contracts are respectively categorised as "transport policy and administrative management" and the "public sector policy and administrative management". Finally, 81 transport support contracts are registered under various other codes of which 77 are not part of the transport coding classification.

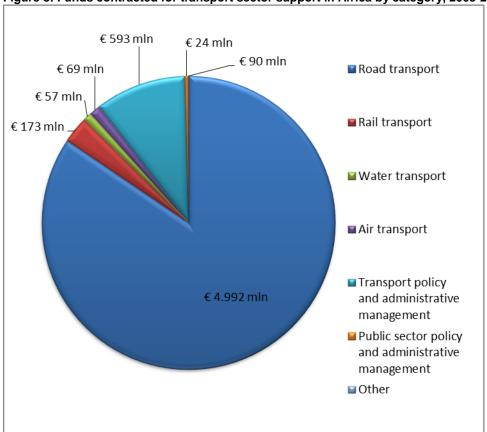


Figure 8: Funds contracted for transport sector support in Africa by category, 2005-2013

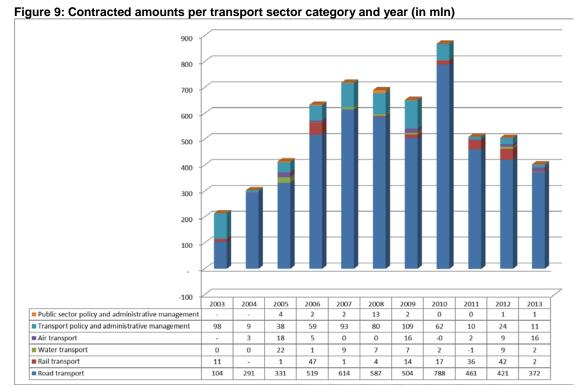
Source: based on data extracted from CRIS in March – June 2014.

Note 1: Figures include also contracted and paid amounts in 2003 and 2004 of projects still being implemented after 01/01/2005.

In the following table an analysis of the distribution of contracted funds per transport category and year is provided. The previously identified dominance of road transport projects

is once more obvious with annual contract values averaging € 511 mln in the years 2005-2013 and peeking in 2010 with € 788 mln.

On the other hand, funds contracted for 'transport policy and administration management' show a large decline in the period 2011-2013 after having reached a peak in the years 2007-2009 when contracted amounts averaged  $\in$  94 mln per year. For the period 2011-2013 the contracted value amounted to about  $\in$  45 mln only. Regarding rail transport there is a peak in contracted value of  $\in$  47 mln in 2006 and then again in the years 2011-2012 with  $\in$  36 mln and  $\in$  42 mln respectively. The rest of the transport categories show very low contracted values overall and the upsurges in the annual contracted values are irregular, because of the life cycle of the limited number of projects being part of these categories.



Source: based on data extracted from CRIS in March – June 2014.

Note 1: Figures include also contracted and paid amounts in 2003 and 2004 of projects still being implemented after 01/01/2005.

## 9. Road categories and urban transport

An attempt has also been made to provide a further breakdown of road sector contracts<sup>7</sup> per type of road sector, as well as to establish the level of support to urban transport. For road sector projects and contracts the following categories have been distinguished:

- International road corridors: all interventions in the road sector (DAC) related to cross-border road projects, especially those related to the 9 Trans-African Highway corridors, the main ECOWAS corridors, the main SADC corridors, the LAPSSET corridor and the Djibouti corridor<sup>8</sup>. In addition a row by row screening was performed of other transport related DAC sectors, using names of road sections and cities on the corridors.
- Rural and regional roads: interventions referring in their title to words in English, French
  and Portuguese such as rural, agri, farm, district, feeder, local, enclave; or to locations
  (cities, villages) not located along an (inter)national road. In addition, all interventions
  referring in their title to roads within the budget domains BANANA and SUCRE, as well as

Road sector contracts classified according to DAC code in CRIS.

Annex 4.1 provides an overview of the main corridors.

DAC sector rural development; industrial crops; agricultural development and agroindustries.

- Urban roads: including all interventions that refer in their title specifically to urban roads.
   Furthermore a line-by-line review of the inventory has been carried out to identify additional urban roads. It is noted that many of the urban road projects in the database are also part of international road corridors.
- Other roads: support to all other interventions in the roads sectors (DAC).

The following figure shows the breakdown of EU support (contracted amounts) to road corridors, rural and regional roads, urban roads and other roads. It shows that largest share (45%) of the funds have been contracted for the development of international road corridors.

Second largest is the "other roads" category, which includes interventions targeting national roads outside the international corridors, as well as a broad range of interventions that could not be specified as belonging to one particular road category.

For rural and regional roads an amount of €645 million has been contracted, which is equal to about 17 % of the total contracted amount.

Finally the figure shows that for all types of roads, the contracted amount for road works (construction, rehabilitation, and maintenance) constitutes the largest part of the total contracted amount (see the blue coloured part of the columns).

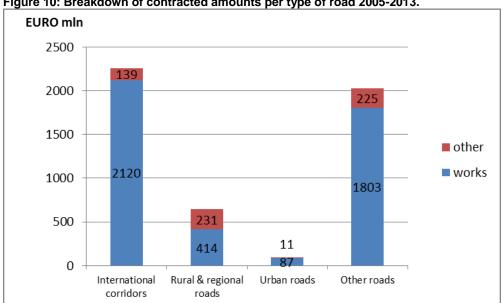


Figure 10: Breakdown of contracted amounts per type of road 2005-2013.

Source: based on data extracted from CRIS in March – June 2014.

Note 1: Figures include also contracted and paid amounts in 2003 and 2004 of projects still being implemented after 01/01/2005.

In addition to the urban road interventions mentioned in figure 10, a couple of other interventions related to urban transport have also been identified. That has been done by searching for projects (in the CRIS data base) with a title referring to urban, bus, BRT, light rail, or metro. Through this search another €49 million has been identified, which could also be categorised as support to urban transport. By far the largest part of that amount concerned support to the development of the metro in Cairo, Egypt.

#### 10. Hard and soft interventions

Sector support to the African transport sector can be categorised as "hard" or "soft" interventions. The distinction between hard and soft interventions is based on the Nature code in CRIS: works and supplies are hard interventions while services, technical assistance, studies and financial contributions are soft interventions. For the projects without a clear nature code classification, other project information, such as project name, decision title, project reports or financing decisions, has been consulted to classify the project.

The following figure presents the breakdown of direct EU support to the African transport sector between hard and soft interventions. It appears that close to 70% of the contracted and paid amounts have been spent on hard interventions.

Figure 11: Intervention types of European support to the African transport sector 2005-2013



Source: based on data extracted from CRIS in March – June 2014.

Note 1: committed = contracted amount.

Note 2: Figures include also contracted and paid amounts in 2003 and 2004 of projects still being implemented after 01/01/2005.

Funding of infrastructural works contracts accounted for the largest share of committed funds, accounting for some €3,968 million of the total contracted amount (and about €3,197 million of paid funds). Typical examples of such "works interventions" include the construction and maintenance of transport infrastructure, whilst funds for supplies are typically spent on acquisition of weighbridges and various other types of equipment for public administrations within the transport sector.

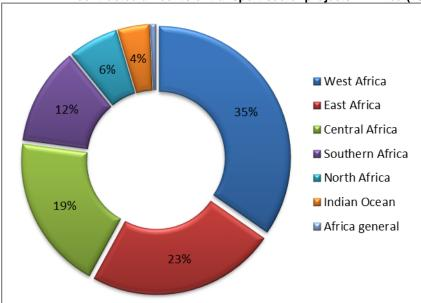
Soft interventions primarily consist of service contracts, grants and sector budget support. Here, the latter two account for the largest amount of the contracted amounts; just over € 1,220 million. Services, such as the studies, audits and technical assistance, account for € 637 million.

## 11. Regional analysis

West Africa has received the largest share of the contracted funds, namely 35%. East, Central and Southern Africa follow with respectively 23%, 19% and 12%, while 6% of the funds were contracted for projects in North Africa. The Indian Ocean region has received the lowest level of funding, with just 4% of the total amount of contracted funds. Finally, about

0.7% of the total contract value cannot be linked to a specific region and is considered as funding for Africa as a whole (see figure 12).

Figure 12: Contracted amounts of transport sector projects per region as a percentage of total contracted amounts of transport sector projects in Africa (2005-2013)

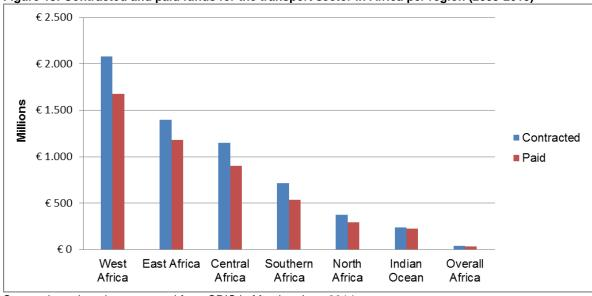


Source: based on data extracted from CRIS in March – June 2014.

Note 1: Figures include also contracted and paid amounts in 2003 and 2004 of projects still being implemented after 01/01/2005.

The distribution of contracted and paid funds does not differ significantly per region, with all regions presenting about the same ratio for committed and paid amounts.

Figure 13: Contracted and paid funds for the transport sector in Africa per region (2005-2013)



Source: based on data extracted from CRIS in March – June 2014.

Note 1: Figures include also contracted and paid amounts in 2003 and 2004 of projects still being implemented after 01/01/2005.

The table below presents the 12 countries having received the largest amount of EC support for the transport sector between 2005 and 2013. Together these countries received about 50% of the total amount contracted by the EU for transport sector projects in Africa. These

countries are all part of the sub-Saharan Africa region, with a rather equal representation of East, West, Central and Southern African countries.

Table 1: Countries having received the largest shares of EU support to the transport sector in Africa 2005-2013.

| Rank by<br>contract<br>value | Country          | Contract<br>value in mln € | % of total | Payments in<br>mln € | % of total |
|------------------------------|------------------|----------------------------|------------|----------------------|------------|
| 1                            | Ethiopia         | 393                        | 6.5%       | 377                  | 7.9%       |
| 2                            | Uganda           | 367                        | 6.1%       | 314                  | 6.5%       |
| 3                            | Tanzania         | 314                        | 5.2%       | 258                  | 5.4%       |
| 4                            | Mali             | 280                        | 4.7%       | 204                  | 4.2%       |
| 5                            | Kenya            | 262                        | 4.4%       | 151                  | 3.1%       |
| 6                            | Congo, Dem. Rep. | 253                        | 4.2%       | 180                  | 3.7%       |
| 7                            | Cameroon         | 234                        | 3.9%       | 219                  | 4.6%       |
| 8                            | Burkina Faso     | 231                        | 3.8%       | 175                  | 3.6%       |
| 9                            | Mozambique       | 230                        | 3.8%       | 190                  | 4.0%       |
| 10                           | Madagascar       | 218                        | 3.6%       | 217                  | 4.5%       |
| 11                           | Niger            | 205                        | 3.4%       | 161                  | 3.4%       |
| 12                           | Benin            | 201                        | 3.3%       | 181                  | 3.8%       |
|                              | Total for Africa | 6,011                      | 100.0%     | 4,802                | 100.0%     |

Source: based on data extracted from CRIS in March - June 2014.

Note 1: Figures include also contracted and paid amounts in 2003 and 2004 of projects still being implemented after 01/01/2005.

There were also 32 Financing Decisions with a regional scope. The total contract value of the Decisions amounted to €120 million, corresponding to 2.0% of the total contract value of EU's transport sector support to Africa in the period 2005-2013. West Africa accounted for the largest share of the contract value of the regional projects, followed by regional projects covering the whole of Africa (see table 2).

Table 2: Contracted and paid amounts of regional transport sector support projects in Africa (2005-2013)

| Rank by total commitment | Region              | Contracted<br>in mln € | % of total | Payments<br>in mln € | %of total |
|--------------------------|---------------------|------------------------|------------|----------------------|-----------|
| 1                        | West Africa         | 56.5                   | 1.0%       | 49.2                 | 0.8%      |
| 2                        | Overall Africa      | 42.5                   | 0.7%       | 31.9                 | 0.5%      |
| 3                        | Central Africa      | 13.4                   | 0.2%       | 10.5                 | 0.2%      |
| 4                        | Indian Ocean Africa | 5.3                    | 0.1%       | 0.1                  | 0.0%      |
| 5                        | East Africa         | 2.2                    | 0.0%       | 2.0                  | 0.0%      |
|                          | Total               | 119.9                  | 2.0%       | 93.8                 | 1.6%      |

Source: based on data extracted from CRIS in March – June 2014.

Note 1: Figures include also contracted and paid amounts in 2003 and 2004 of projects still being implemented after 01/01/2005.

## 12. Breakdown per type of contracting party

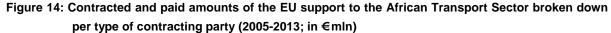
For most of the contracts, CRIS mentions also the "contracting party". In total 676 different "contracting parties" have been contracted for the 1813 contracts being part of this inventory.

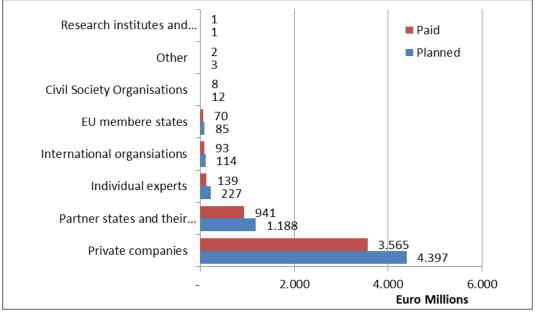
We have classified these contracting parties according to the following 7 categories:

· international organisations;

- private companies;
- Civil Society Organisations (NGOs, and civil society groups, professional associations, chambers of commerce and industry);
- African partner countries and their administrations;
- research institutes and universities (e.g. Institute français des sciences et technologies des transports, de l'aménagement et des réseaux);
- EU Member States, their local governments, administrations, and development agencies (e.g. Deutche Gesellschaft fur Internationale Zusammenarbet (GIZ) Gmbh);
- individual experts
- other (including missing information).

The following figure shows the distribution of the overall contracted and paid amounts of the EU aid provided to the transport sector in Africa, over the different type of Contracting Party.





Source: based on data extracted from CRIS in March – June 2014.

Note 1: Planned = contracted.

Note 2: Figures include also contracted and paid amounts in 2003 and 2004 of projects still being implemented after 01/01/2005.

Nearly three quarters of the EU's assistance to the transport sector in Africa has been delivered via private companies accounting for nearly € 4.4 bln in terms of contracted value. In total 477 private companies have been involved in theses contracts, with 10 companies accounting for nearly 60% of the support delivered via private sector companies. The three companies with the largest shares were: SOGEA with 22.9%, Reynolds Construction Company (Nigeria) with 10.4% and DTP Terrassement SA with 5.6%. The following table shows the 10 companies which had the largest shares.

Table 3: Top 10 contractor private companies

| Contractor Name                                 | Total contracted value (in mln €) | % of<br>total |
|---|-----------------------------------|---------------|
| SOGEA SATOM SAS                                 | 1,006                             | 22.9%         |
| REYNOLDS CONSTRUCTION COMPANY (NIGERIA) LIMITED | 457                               | 10.4%         |
| DTP TERRASSEMENT SA                             | 245                               | 5.6%          |
| COMPAGNIE SAHELIENNE D ENTREPRISESSA C.S.E.     | 180                               | 4.1%          |
| MOTA-ENGIL ENGENHARIA E CONSTRUCAO SA           | 177                               | 4.0%          |
| COLAS SA  | 134                               | 3.0%          |
| GRINAKER - LTA LIMITED                          | 111                               | 2.5%          |
| CONSTRUTORA DO TAMEGA SA                        | 102                               | 2.3%          |
| EGIS INTERNATIONAL SA                           | 97                                | 2.2%          |
| STRABAG INTERNATIONAL GMBH                      | 93                                | 2.1%          |
| Total of 477 companies                          | 4,397                             | 100.0%        |

Source: based on data extracted from CRIS in March - June 2014.

### 13. Budget support

#### **Sector Budget Support**

Sector budget support (SBS) has been provided to transport sector programmes in countries which had put in place the core elements of a sector approach (i.e. well-defined sector policies and strategies, sector budgets based on medium term expenditure frameworks, adequate sector coordination framework, appropriate institutional setting and implementation capacities and existence of a performance monitoring system) plus wider contextual elements (i.e. macro-economic stability and adequate PFM systems). Within the transport sector, SBS has almost exclusively been focussed on the roads sub-sector.

During the evaluation period (2005-2013), 11 African countries have received SBS for the transport sector (see table 4). In total € 967 million has been contracted (= signed Financing Agreements) of which € 718 has actually been disbursed (up to 31.12.2013). These figures represent respectively 16% and 15% of the total contracted value and paid amounts of the EU support to the transport sector in Africa. Ethiopia was by far the largest recipient of the SBS for the transport sector, followed by Zambia, Tanzania and Benin.

The table below shows also a growth of 48% in the total amount of contracted funds for SBS from EDF 9 (€ 304 billion) to EDF 10 (€ 451 billion). The contracted SBS value under MED and ENPI rose as well from € 93 mln under MED to € 126 mln under ENPI.

Table 4: Transport SBS contracted and paid amounts in Africa, 2005-2013 (in €'000).

| Country                                 | EDI        | F-9     | EDF-10 Total |         |            | tal       |
|---|------------|---------|--------------|---------|------------|-----------|
|   | Contracted | Paid    | Contracted   | Paid    | Contracted | Paid      |
| Benin                                   | 35,900     | 35,900  | 24,300       | 21,875  | 60,200     | 57,775    |
| Ethiopia                                | 150,714    | 150,714 | 187,625      | 187,625 | 338,339    | 338,339   |
| Malawi                                  | -          |         | 57,850       | 12,700  | 57,850     | 12,700    |
| Mozambique                              | 9,200      | 9,200   | 20,147       | 5,088   | 29,347     | 14,288    |
| Namibia                                 | 12,000     | 12,000  | -            | -       | 12,000     | 12,000    |
| Rwanda                                  | -          |         | 36,000       | 6,000   | 36,000     | 6,000     |
| Tanzania                                | -          | =       | 93,800       | 51,800  | 93,800     | 51,800    |
| Zambia                                  | 88,500     | 75,800  | 31,300       | 0       | 119,800    | 75,800    |
| Egypt (ENPI)                            |            |         |              |         | 75,000     | 35,000    |
| Morocco (MED)                           |            |         |              |         | 93,300     | 93,300    |
| Morocco (ENPI)                          |            |         |              |         | 51,000     | 21,000    |
| Total SBS                               |            |         |              |         | 966,636    | 718,002   |
| Total EU<br>transport sector<br>funding |            |         |              |         | 6,010,540  | 4,802,450 |

Source: CRIS database (June 2014) and data from Country Case Studies

Note 1: Payments up to 31.12.2013

Note 2: contracted = amount mentioned in the Financing Agreement.

Note 3: In Namibia, the SBS for the transport sector was part of the Rural Poverty Reduction Programme (€53 million) and was meant as a contribution to the funding of the construction of rural access roads.

#### **General Budget Support**

GBS could provide (indirect) support to development of the transport sector in case some of the GBS performance indicators and/or disbursement conditions refer to the transport sector. A rapid analysis of CRIS data was therefore made in order to identify the EU-funded GBS programmes with performance indicators and disbursement conditions related to the transport sector.

In total 119 contracts (financing agreements) signed by 39 different African countries have been identified which were classified as General Budget Support (DAC sector 51010) and that were either signed (or received a rider) between 2005 and the end of 2013 or that were signed before 2005 but of which at least half of the contract implementation period<sup>9</sup> occurred after the start of 2005. The total contracted value of these contracts Agreements amounted to about € 5.5 billion of which 70 percent consisted of fixed and 30 percent of variable tranches

For each of these decisions the Financing Agreements have been reviewed to establish whether these GBS-contracts included performance criteria and disbursement conditions related to the transport sector.

Two types of GBS disbursement conditions can be distinguished: general conditions that need to be fulfilled before any disbursement of fixed or variable amounts of funds is made, and specific conditions that are usually tied to the disbursement of variable tranches of GBS.

The general GBS disbursement conditions do not directly relate to specific transport sector indicators. Typically the general conditions relate to (i) implementing a stability-oriented

The time between the activity start data and the final date for implementation (FDI) registered in CRIS.

macroeconomic policy, (ii) progress with public sector and PFM reforms<sup>10</sup>, (iii) progress with implementing the national poverty reduction or development strategy.

Some of the specific disbursement conditions —usually linked with the disbursement of variable tranches — could refer to the transport sector. A rapid analysis of the GBS Agreements showed that, although most (>85%) of the Performance Assessment Frameworks for monitoring the results of the supported development policies of the partner government include indicators related to the transport sector, only about 10 percent of the GBS programmes contained disbursement conditions tied to transport sector indicators. The vast majority of the remaining variable tranche disbursement indicators related to health, sanitation, education and public finance management.

The following table lists the ten partner countries that had GBS variable tranche disbursement conditions related to the transport sector. It shows that most conditions were related to road maintenance and/or the quality of the road network in general or of particular categories of roads (e.g. main network or rural/access roads, etc.).

Table 5: Conditionalities for payment of variable tranches of GBS tied to the transport sector

| Countries         | Transport related conditionalities   | Indicators  |
|-------------------|--------------------------------------|---|
| Lesotho, Liberia, | Improved road maintenance and        | Progressive reduction of roads in the National    |
| Mali, Morocco,    | rehabilitation                       | Road Network classified as 'Poor' and 'Very       |
| Mozambique,       |                                      | poor'(paved and gravel)                           |
| Rwanda, Tunisia,  |                                      |   |
| Tanzania, Uganda, | Improved quality of the road network | the percentage of national and district roads in  |
| Zambia            |                                      | 'good condition'                                  |
|                   |                                      |   |
|                   | Feeder roads rehabilitated and       | km's of rehabilitated roads, km's routine and     |
|                   | maintained                           | periodic maintenance                              |
|                   |                                      |   |
|                   | Improved rural accessibility         | Percentage rural road that are passable (good     |
|                   |                                      | and fair condition)                               |
|                   |                                      |   |
|                   | Introduction of a Single Window      | Reduction in delays in a particular port (average |
|                   | system (PortNet) in the port         | time for goods to get in and out of the port)     |
|                   |                                      | _   |
|                   | Repayment of project loan for port   | Repayment of loan                                 |
|                   | development                          |   |
|                   |                                      | 10,000 people are to be employed in road          |
|                   | Use of labour intensive works (HIMO) | works/maintenance activities, using labor         |
|                   | in the road sector                   | intensive techniques                              |

ഹ

It is noted however that PFM performance in the various (priority) sectors had a significant impact on the overall assessment of PFM performance and that in certain countries, PFM issues in the transport sector have heavily influenced a (negative) score of the general PFM performance indicator.

# Annex 5.3. Financing Decisions and contracted and paid amounts of EU support to the transport sector in Africa in the period 2005-2013 (in '000 of Euros).

| Decision code and decision title per country and budget domain  | Number of contracts | Total<br>contracted<br>('000 €) | Total paid<br>('000 € |
|---|---------------------|---------------------------------|-----------------------|
|   |                     |                                 |                       |
| Algeria   | 24                  | 65,218                          | 53,276                |
| MED   | 17                  | 26,250                          | 26,247                |
| MED/2006/018-087 Programme d'appui au secteur des transports  | 16                  | 17,061                          | 17,058                |
| MED/2006/018-088 Management de l'économie   | 1                   | 9,189                           | 9,189                 |
| ENPI  | 3                   | 7,996                           | 2,029                 |
| ENPI/2009/021-099, ALLOCATION GLOBALE ENPI<br>COOPERATION SUD 2009  | 1                   | 175                             | 175                   |
| ENPI/2010/022-856 Programme d'appui à la mise en œuvre de l'Accord d'association (P3A II)                 | 1                   | 1,450                           | 580                   |
| ENPI/2011/022-787 Programme d'appui au Secteur des transports II  | 1                   | 6,371                           | 1,274                 |
| EDF-9   | 2                   | 25,000                          | 25,000                |
| FED/2003/016-532 REHABILITATION DU COULOIR SUD (CARREFOUR D'ARTA-GUELILE)                                 | 2                   | 25,000                          | 25,000                |
| EDF-10  | 2                   | 5,972                           | -                     |
| FED/2011/022-078 Prolongement de la réhabilitation du Corridor Sud (Carrefour d'Arta-Guélilé) sur 10,2 km | 2                   | 5,972                           | -                     |

| Angola   | 7 | 8,065 | 6,784 |
|--|---|-------|-------|
| EDF-9  | 7 | 8,065 | 6,784 |
| FED/2004/016-606 FACILITE DE COOPERATION TECHNIQUE (FCT)             | 1 | 57    | 57    |
| FED/2007/018-872 Rehabilitation of the Road between Humbe and Cahama | 5 | 7,818 | 6,537 |
| FED/2007/020-806 TCF II  | 1 | 190   | 190   |

| Decision code and decision title per country and budget domain   | Number<br>of<br>contracts | Total<br>contracted<br>('000 € | Total paid<br>('000 € |
|--|---------------------------|--------------------------------|-----------------------|
| Benin  | 74                        | 200,716                        | 181,011               |
| EDF-8  | 24                        | 6,578                          | 6,578                 |
| FED/2001/015-600 PROGRAMME DE REHABILITATION ET D'ENTRETIEN DES PISTES DE DESSERTES RURALES DPTS ALIBORI/BORGOU/DES COLLINES ET DU ZOU | 24                        | 6,578                          | 6,578                 |
| EDF-9  | 28                        | 98,647                         | 98,437                |
| FED/2003/016-374 APPUI A L'ENTRETIEN PERIODIQUE DU RESEAU ROUTIER CLASSE   | 9                         | 36,709                         | 36,709                |
| FED/2004/016-914 appui au ministère des transports et des travaux publics  | 10                        | 938                            | 939                   |
| FED/2005/017-868 Aménagement de la route Banikoara-Kandi   | 3                         | 22,780                         | 22,568                |
| FED/2006/018-686 Facilité de Coopération Technique   | 3                         | 325                            | 325                   |
| FED/2007/018-795 Aménagement de la Sortie Nord-Ouest de Cotonou  | 3                         | 37,895                         | 37,895                |
| EDF-10   | 22                        | 95,491                         | 75,996                |
| FED/2008/020-908 FACILITE DE COOPERATION TECHNIQUE   | 4                         | 560                            | 493                   |
| FED/2008/020-956 PROG APPUI SECTEUR DES TRANSPORTS VOLETS A ET B   | 12                        | 60,078                         | 43,714                |
| FED/2009/021-544 Programme d'Appui au Secteur des Transports (PAST), Volet C   | 2                         | 24,460                         | 22,015                |
| FED/2010/021-956 Pistes Rurales / Désenclavement   | 1                         | 9,700                          | 9,400                 |
| FED/2010/022-038 2ème TCF 10ème FED  | 3                         | 693                            | 375                   |
| Burkina Faso   | 47                        | 231,482                        | 174,642               |
| EDF-8  | 2                         | 15,207                         | 15,207                |
| FED/2002/013-845 AUGMENTATION DU PLAFOND PROJET 8<br>ACP BK 4 APPUI AU PASECT - REHABILITATION ET ENTRETIEN<br>DE 4 ROUTES             | 2                         | 15,207                         | 15,207                |
| EDF-9  | 24                        | 121,770                        | 121,753               |
| FED/2002/013-845 AUGMENTATION DE PLAFOND PROJET 8<br>ACP BK 4 APPUI AU PASECT - REHABILITATION ET ENTRETIEN<br>DE 4 ROUTES             | 1                         | 2,200                          | 2,200                 |
| FED/2003/016-386 APPUI AU PROGRAMME SECTORIEL DES TRANSPORTS (PST-2)   | 21                        | 119,011                        | 118,993               |
| FED/2005/017-799 FACILITE DE COOPERATION TECHNIQUE (FCT)   | 1                         | 469                            | 469                   |
| FED/2007/020-786 APPUI AUX SERVICES DE L'ORDONNATEUR NATIONAL  | 1                         | 91                             | 91                    |
| EDF-10   | 21                        | 94,505                         | 37,683                |
| FED/2008/020-973 APPUI INSTITUTIONNEL INFRASTRUCTURES-TRANSPORT ET ACHEVEMENT DES TRAVAUX DU 9EME FED                                  | 14                        | 16,319                         | 13,063                |
| FED/2010/022-381 Appui sectoriel infrastructures et transports   | 7                         | 78,187                         | 24,620                |

| Decision code and decision title per country and budget domain                           | Number of contracts | Total contracted ('000 €) | Total paid<br>('000 €) |
|--|---------------------|---------------------------|------------------------|
| Burundi  | 32                  | 152,999                   | 128,012                |
| EDF-9  | 18                  | 93,873                    | 93,619                 |
| FED/2004/016-904 amenagement et bitumage de la rn 12 (gitega-karuzi-muyinga)             | 8                   | 62,009                    | 62,009                 |
| FED/2004/017-391 FACILITE DE COOPERATION TECHNIQUE                                       | 2                   | 132                       | 132                    |
| FED/2006/018-592 Programme Post-Conflit de Développement Rural (PPCDR)                   | 6                   | 31,561                    | 31,307                 |
| FED/2007/018-916 Appui à l'ordonnateur national du FED                                   | 1                   | 42                        | 42                     |
| FED/2007/019-064 Facilité de Coopération Technique II                                    | 1                   | 129                       | 129                    |
| EDF-10   | 14                  | 59,126                    | 34,392                 |
| FED/2004/016-904 amenagement et bitumage de la rn 12 (gitega-karuzi-muyinga)             | 1                   | 12,000                    | 12,000                 |
| FED/2006/018-592 Programme Post-Conflit de Développement Rural (PPCDR)                   | 4                   | 2,239                     | 1,457                  |
| FED/2008/020-919 PROJET DE FACILIT DE COOPERATION TECHNIQUE                              | 4                   | 253                       | 253                    |
| FED/2010/021-767 Programme de Relance de la CEPGL (Burundi,RDC,Rwanda)                   | 1                   | 8,713                     | 2,489                  |
| FED/2011/021-419 Construction et bitumage de la RN 19 Cankuzo-<br>Muyinga                | 3                   | 35,797                    | 18,068                 |
| FED/2012/023-815 Facilité de Coopération Technique II -10FED                             | 1                   | 125                       | 125                    |
| Cameroon   | 68                  | 233,640                   | 219,240                |
| EDF-8  | 1                   | 1,000                     | 1,000                  |
| FED/2000/015-229 PROJET NTEM - AMENAGEMENT DE LA REGION DES TROIS FRONTIERES             | 1                   | 1,000                     | 1,000                  |
| EDF-9  | 36                  | 119,067                   | 119,444                |
| FED/1998/014-017 APPUI INTEGRAT, ECONOM, REGION, AFRIQUE CENTRALE VOLET INFRA            | 2                   | 35,692                    | 35,692                 |
| FED/2007/018-942 Aménagement des voies d'accès au Lac Nyos                               | 2                   | 2,066                     | 2,080                  |
| FED/2007/019-071 programme routier 9eme fed  | 28                  | 80,951                    | 81,303                 |
| FED/2007/020-789 TCF 2FACILITE DE COOPERATION<br>TECHNIQUE 2                             | 4                   | 358                       | 370                    |
| EDF-10   | 29                  | 113,099                   | 98,322                 |
| FED/2008/020-905 PROGRAMME ROUTIER 10EME FED   | 7                   | 79,563                    | 77,397                 |
| FED/2008/020-927 FACILITE DE COOPERATION TECHNIQUE 2008-2011                             | 2                   | 107                       | 29                     |
| FED/2009/021-538 Programme Routier 10ème Fed - 2ème tranche                              | 20                  | 33,429                    | 20,895                 |
| BAN  | 2                   | 474                       | 474                    |
| BAN/2001/003-109 CAMEROUN 2001 - BANANA SUPPORT PROGRAMME                                | 1                   | 330                       | 330                    |
| BAN/2002/003-439 CAMEROON 2002 - PRG, ASSIST, TECHN, ET FINANC, AU SECTEUR BANANIER 2002 | 1                   | 144                       | 144                    |

| Decision code and decision title per country and budget domain | Number<br>of<br>contracts | Total contracted ('000 €) | Total paid<br>('000 <del>€</del> ) |
|--|---------------------------|---------------------------|------------------------------------|
| Cape Verde   | 10                        | 20,124                    | 20,176                             |
| EDF-8  | 3                         | 14,215                    | 14,215                             |
| FED/1999/014-633 CONSTRUCTION DE LA ROUTE<br>JANELA/PORTONOVO  | 3                         | 14,215                    | 14,215                             |
| EDF-9  | 5                         | 5,833                     | 5,884                              |
| FED/1999/014-633 CONSTRUCTION DE LA ROUTE<br>JANELA/PORTONOVO  | 3                         | 5,458                     | 5,458                              |
| FED/2004/017-404 FACILITE DE COOPERATION TECHNIQUE (FCT)       | 2                         | 375                       | 426                                |
| EDF-10   | 2                         | 76                        | 76                                 |
| FED/2008/021-000 TCF 10EME FED                                 | 2                         | 76                        | 76                                 |

| Central African Republic   | 43 | 75,297 | 69,025 |
|--|----|--------|--------|
| EDF-8  | 4  | 2,517  | 2,579  |
| FED/2002/015-884 APPUI INSTITUTIONNEL A L ENTRETIEN ROUTIER                                    | 4  | 2,517  | 2,579  |
| EDF-9  | 23 | 54,731 | 56,420 |
| FED/2005/017-790 FASTRAC PROGRAMME DE FACILITATION DES TRANSPORTS EN AFRIQUE CENTRALE          | 1  | 148    | 148    |
| FED/2006/018-417 SECTEUR ROUTIER APPUI INSTITUTIONNEL ET DESENCLAVEMENT                        | 15 | 50,031 | 51,719 |
| FED/2006/018-442 RENOUVELLEMENT DES EQUIPEMENTS<br>PRODUCTIFS POUR LE TRANSPORT FLUVIAL EN RCA | 6  | 4,422  | 4,422  |
| FED/2006/020-724 FCT REGIONALE II  | 1  | 131    | 131    |
| EDF-10   | 16 | 18,048 | 10,026 |
| FED/2006/018-417 SECTEUR ROUTIER APPUI INSTITUTIONNEL ET DESENCLAVEMENT                        | 1  | 6,606  | 4,914  |
| FED/2008/020-984 PROGRAMME DE MICROREALISATIONS II (PMR II)                                    | 6  | 7,107  | 3,704  |
| FED/2008/020-986 FACILITE DE COOPERATION TECHNIQUE - FCT III                                   | 6  | 461    | 461    |
| FED/2009/021-685 Appui au développement urbain en RCA  | 1  | 97     | 38     |
| FED/2011/022-377 Programme d'Appui au Commerce et à l'Intégration Economique (PACIE)           | 1  | 1,500  | 454    |
| FED/2011/022-686 Appui au secteur de l'entretien routier et au transport par voie d'eau        | 1  | 2,277  | 455    |

| Decision code and decision title per country and budget domain   | Number<br>of<br>contracts | Total contracted ('000 €) | Total paid<br>('000 € |
|--|---------------------------|---------------------------|-----------------------|
|  |                           |                           |                       |
| Chad   | 41                        | 140,676                   | 91,204                |
| EDF-8  | 2                         | 77                        | 77                    |
| FED/1998/014-017 APPUI INTEGRAT, ECONOM, REGION, AFRIQUE CENTRALE VOLET INFRA                            | 2                         | 77                        | 77                    |
| EDF-9  | 26                        | 81,096                    | 79,187                |
| FED/2005/017-659 Appui à la politique sectorielle des transports : entretien routier et axes économiques | 26                        | 81,096                    | 79,187                |
| EDF-10   | 13                        | 59,503                    | 11,941                |
| FED/2009/021-565 Projet d'appui à la mise en oeuvre de la coopération Tchad-UE                           | 1                         | 49                        | 49                    |
| FED/2011/022-661 Appui à la politique sectorielle des transports   | 12                        | 59,455                    | 11,892                |

| Comoros   | 24 | 20,659 | 13,082 |
|---|----|--------|--------|
| EDF-9   | 11 | 4,490  | 4,528  |
| FED/2006/017-925 REHABILITATION D'INFRASTRUCTURES ROUTIERES   | 9  | 2,718  | 2,757  |
| FED/2006/020-691 CONTENTIEUX COLAS SUITE AU PROJET<br>DE REHABILITATION DE LA ROTE MUTSAMUDU-SIMA-<br>POMONI 6 ACP COM 28/29 ET 7 ACP COM 27/28 | 1  | 1,623  | 1,623  |
| FED/2007/019-342 Cellule d'Appui à l'Ordonnateur National Phase II  | 1  | 149    | 149    |
| EDF-10  | 13 | 16,169 | 8,553  |
| FED/2008/021-026 APPUI A LA PLANIFICATION ET A LA COORDINATION DU DEVELOPMENT(APLACOD)  | 1  | 149    | 149    |
| FED/2008/021-038 FACILITE DE COOPERATION TECHNIQUE TCF  | 3  | 410    | 410    |
| FED/2009/021-341 Programme d'Appui au Developpement Durable du Secteur Routier (PADDST I)   | 9  | 15,610 | 7,994  |

| Decision code and decision title per country and budget domain   | Number<br>of<br>contracts | Total<br>contracted<br>('000 €) | Total paid<br>('000 €) |
|--|---------------------------|---------------------------------|------------------------|
|  |                           |                                 |                        |
| Congo (Brazzaville)  | 31                        | 91,458                          | 69,023                 |
| EDF-9  | 21                        | 67,476                          | 67,499                 |
| FED/2004/016-600 FACILITE DE COOPERATION TECHNIQUE (FCT)   | 2                         | 693                             | 693                    |
| FED/2004/016-912 appui institutionnel a l'entretien routier  | 3                         | 1,881                           | 1,835                  |
| FED/2005/017-836 RECONSTRUCTION ET SURVEILLANCE<br>TRAVAUX RN 1 BRAZZA-KINKALA SUR TRONCON<br>NGANGALINGOLO-GAMBARI                      | 4                         | 60,706                          | 60,706                 |
| FED/2007/018-776 Appui à la navigabilité dans le port de Brazzaville   | 12                        | 4,196                           | 4,265                  |
| EDF-10   | 7                         | 23,875                          | 1,474                  |
| FED/2008/021-010 FACILITE COOPERATION TECHNIQUE II (FCT II)  | 3                         | 1,193                           | 1,189                  |
| FED/2011/023-124 Appui à la navigabilité dans le port de Brazzaville II - Accessibilité du port par le fleuve                            | 2                         | 1,682                           | 284                    |
| FED/2012/022-770 Reconstruction de la route Kinkala-Mindouli   | 2                         | 21,000                          | -                      |
| DCI-SUCRE  | 2                         | 56                              | 51                     |
| DCI-SUCRE/2009/021-336 Mesures d'accompagnement en faveur des pays signataires du protocole sucre- Allocation 2009                       | 1                         | 47                              | 47                     |
| DCI-SUCRE/2010/022-147 Mesures d'accompagnement en faveur des pays signataires du protocole sucre- Allocation 2010                       | 1                         | 10                              | 4                      |
| DCI-NSAPVD   | 1                         | 50                              | -                      |
| DCI-NSAPVD/2012/023-483 Local Authorities (LA) - Objective 1 - Actions in partner countries (In-country and multi-country interventions) | 1                         | 50                              | -                      |

| Decision code and decision title per country and budget domain   | Number<br>of<br>contracts | Total<br>contracted<br>('000 €) | Total paid<br>('000 €) |
|--|---------------------------|---------------------------------|------------------------|
| Owner Bernard's Breath's   | 00                        | 252 225                         | 100.000                |
| Congo, Democratic Republic  EDF-9  | 86<br>53                  | 252,627                         | 180,286                |
| FED/2002/015-990 PROGRAMME D'APPUI A LA  |                           | 111,588                         | 112,883                |
| REHABILITATION (PAR II)  | 30                        | 77,737                          | 78,350                 |
| FED/2004/017-373 FACILITE DE COOPERATION TECHNIQUE   | 3                         | 434                             | 434                    |
| FED/2006/020-696 REHABILITATION ET REINTEGRATION SOCIO-ECONOMIQUE DANS LES REGIONS DE L'EST DE LA R,D,C, (LRRD)                                  | 15                        | 30,643                          | 31,326                 |
| FED/2007/019-673 Facilité de Coopération Technique   | 5                         | 2,773                           | 2,773                  |
| EDF-10   | 33                        | 141,039                         | 67,402                 |
| FED/2009/021-535 Projet d'entretien et réhabilitation des infrastructures routières en RDC et amélioration de l'assainissement urbain à Kinshasa | 13                        | 21,413                          | 24,843                 |
| FED/2009/021-536 Programme d'appui à la navigabilité des voies fluviales et lacustres en RDC   | 5                         | 8,048                           | 5,860                  |
| FED/2009/021-694 Facilité de Coopération Technique (TCF)   | 1                         | 436                             | 423                    |
| FED/2010/021-767 Programme de Relance de la CEPGL (Burundi,RDC,Rwanda)   | 2                         | 13,939                          | 3,654                  |
| FED/2010/022-551 Projet d'appui à la stabilisation et reconstruction de l'Est de la RDC (PASTAR)   | 8                         | 13,599                          | 11,242                 |
| FED/2011/022-739 Rehabilitation de la RN1 entre Batschamba et Tschikapa et études nécessaires pour la réhabilitation de l'axe Goma - Kisangani   | 2                         | 83,406                          | 21,223                 |
| FED/2011/022-915 Facilité de Coopération Technique - TCF IV  | 2                         | 198                             | 156                    |
| Djibouti   | 2                         | 259                             | 259                    |
| EDF-9  | 2                         | 259                             | 259                    |
| FED/2004/016-577 FACILITE DE COOPERATION TECHNIQUE (FCT)   | 2                         | 259                             | 259                    |
| Egypt  | 14                        | 119,711                         | 78,400                 |
| MED  | 3                         | 457                             | 457                    |
| MED/2005/017-557 "Support to the Association Agreement " (SAA)   | 2                         | 277                             | 277                    |
| MED/2006/018-255 ALLOCATION GLOBALE MEDA 2006/2007   | 1                         | 180                             | 180                    |
| ENPI   | 11                        | 119,253                         | 77,943                 |
| ENPI/2007/019-080 ALLOCATION GLOBALE ENPI<br>COOPERATION SUD 2007  | 1                         | 60                              | 60                     |
| ENPI/2008/019-608 Targeted support for sector reforms-<br>Transport  | 7                         | 78,922                          | 37,612                 |
| ENPI/2009/020-492 SAAP III-Support to the Implementation of the Action Plan and the Association Agreement  | 2                         | 272                             | 272                    |
| ENPI/2011/023-086 EU Budget contribution to the NIF (2011-2013) - ENPI South Region  | 1                         | 40,000                          | 40,000                 |

| Decision code and decision title per country and budget domain  | Number<br>of<br>contracts | Total<br>contracted<br>('000 €) | Total paid<br>('000 €) |
|---|---------------------------|---------------------------------|------------------------|
|   |                           |                                 |                        |
| Eritrea   | 9                         | 6,472                           | 6,461                  |
| EDF-9   | 9                         | 6,472                           | 6,461                  |
| FED/2003/016-402 REHABILITATION OF THE NAFASIT-<br>DEKEMHARE-TERA IMNI ROAD   | 1                         | 98                              | 98                     |
| FED/2004/016-983 Technical Co-operation Facility  | 1                         | 189                             | 189                    |
| FED/2006/018-706 Road Maintenance and Safety Project  | 1                         | 3,663                           | 1,582                  |
| FED/2006/018-728 Road Maintenance and Safety Programme, Phase II  | 5                         | 2,402                           | 4,471                  |
| FED/2007/020-768 NEW TECHNICAL COOPERATION FACILITY   | 1                         | 120                             | 120                    |
| Ethiopia  | 30                        | 392,994                         | 377,020                |
| EDF-9   | 23                        | 204,905                         | 189,013                |
| FED/2003/016-440 Technical Cooperation Facility (TCFI)  | 3                         | 154                             | 415                    |
| FED/2003/016-448 DJIBOUTI ETHIOPIAN RAILWAY LINE -<br>MINIMUM SAFETY WORKS  | 5                         | 47,325                          | 31,142                 |
| FED/2005/017-839 NATIONAL TRANSPORT MASTER PLAN STUDY   | 1                         | 1,893                           | 1,893                  |
| FED/2007/018-778 Sector Policy Support Programme in Support of Ethiopia's Roads Sector Development Programme                        | 12                        | 155,185                         | 155,216                |
| FED/2007/020-815 Technical Cooperation Facility II (TCF II)   | 2                         | 347                             | 347                    |
| EDF-10  | 7                         | 188,089                         | 188,007                |
| FED/2008/019-725 Second Sector Policy Support Programme (SPSP II) in support of Ethiopia's Road Sector Development Programme (RSDP) | 2                         | 187,625                         | 187,625                |
| FED/2008/020-933 Technical Cooperation Facility III (TCF III)   | 2                         | 148                             | 148                    |
| FED/2011/023-007 Technical Cooperation Facility IV (TCF IV)   | 3                         | 317                             | 235                    |
| Gabon   | 45                        | 21,354                          | 18,510                 |
| EDF-8   | 15                        | 5,226                           | 5,217                  |
| FED/2000/015-137 PROGRAMME SECTORIEL DE VALORISATION DES AIRES PROTEGEES  | 6                         | 1,049                           | 1,056                  |
| FED/2000/015-229 PROJET NTEM - AMENAGEMENT DE LA REGION DES TROIS FRONTIERES  | 9                         | 4,177                           | 4,161                  |
| EDF-9   | 30                        | 16,128                          | 13,292                 |
| FED/2000/015-137 PROGRAMME SECTORIEL DE VALORISATION DES AIRES PROTEGEES  | 4                         | 298                             | 298                    |
| FED/2000/015-229 PROJET NTEM - AMENAGEMENT DE LA REGION DES TROIS FRONTIERES  | 2                         | 2,820                           | 2,820                  |
| FED/2003/016-486 FACILITE DE COOPERATION TECHNIQUE_(TCF)  | 6                         | 750                             | 750                    |
| FED/2008/019-785 Appui au programme gabonais d'entretien routier  | 18                        | 12,260                          | 9,424                  |

| Decision code and decision title per country and budget domain  | Number of contracts | Total contracted ('000 €) | Total paid<br>('000 €) |
|---|---------------------|---------------------------|------------------------|
| Gambia  | 17                  | 79,293                    | 71,598                 |
| EDF-9   | 11                  | 53,008                    | 46,325                 |
| FED/2005/017-755 Support to Gambia's national transport plan, see also 9 ACP SE 15 and 9 ACP ROC 12     | 8                   | 52,606                    | 45,922                 |
| FED/2007/020-758 TCF – Technical cooperation facility II  | 1                   | 149                       | 149                    |
| FED/2008/019-713 Technical Cooperation Facility (TCF) II  | 2                   | 254                       | 254                    |
| EDF-10  | 6                   | 26,284                    | 25,274                 |
| FED/2005/017-755 SUPPORT TO THE GAMBIOA'S NATIONAL TRANSPORT PLAN SEE ALSO 9 ACP SE 15 AND 9 ACP ROC 12 | 1                   | 22,474                    | 22,405                 |
| FED/2008/020-961 TECHNICAL COOPERATION FACILITY TCF   | 3                   | 2,229                     | 2,033                  |
| FED/2011/023-077 Support to the implementation of The Gambia - EU Cooperation                           | 2                   | 1,581                     | 836                    |
| Ghana   | 51                  | 167,059                   | 100,900                |
| EDF-8   | 1                   | 37                        | 37                     |
| FED/2002/015-969 MINING SECTOR SUPPORT  | 1                   | 37                        | 37                     |
| EDF-9   | 31                  | 90,615                    | 77,398                 |
| FED/2006/017-932 FEEDER ROADS IMPROVEMENT PROJECT (FRIP)  | 15                  | 23,371                    | 24,225                 |
| FED/2006/017-933 REHABILITATION OF KUMASI TECHIMAN ROAD LOT 2   | 3                   | 35,900                    | 35,900                 |
| FED/2006/018-695 Eastern Corridor Road Project  | 3                   | 27,332                    | 13,211                 |
| FED/2007/018-811 TRANSPORT SECTOR PLANNING AND INTEGRATION PROGRAMME                                    | 10                  | 4,012                     | 4,062                  |
| EDF-10  | 19                  | 76,408                    | 23,465                 |
| FED/2008/020-923 SUPPORT TO THE TRANSPORT SECTOR DEVELOPMENT PROGRAMMETSDP 2008-2012                    | 17                  | 76,069                    | 23,390                 |
| FED/2010/021-978 GHANA Technical Cooperation Facility III   | 2                   | 339                       | 75                     |
| Guinea Bissau   | 55                  | 68,296                    | 67,689                 |
| EDF-8   | 45                  | 57,445                    | 56,834                 |
| FED/1999/014-743 PROJET DE CONSTRUCTION DU PONT<br>DE SAO VICENTE                                       | 3                   | 23,330                    | 22,651                 |
| FED/2002/015-844 PROGRAMME D ENTRETIEN ROUTIER  | 42                  | 34,115                    | 34,183                 |
| EDF-9   | 7                   | 10,693                    | 10,698                 |
| FED/1999/014-743 PROJET DE CONSTRUCTION DU PONT<br>DE SAO VICENTE                                       | 6                   | 4,693                     | 4,698                  |
| FED/2007/018-907 Règlement des réclamations liées au projet de construction du Pont de Joao Landim      | 1                   | 6,000                     | 6,000                  |
| EDF-10  | 3                   | 159                       | 157                    |
| FED/2009/021-457 Programme de Facilite de Cooperation Technique 3                                       | 3                   | 159                       | 157                    |

| Decision code and decision title per country and budget domain   | Number<br>of<br>contracts | Total<br>contracted<br>('000 € | Total paid<br>('000 €) |
|--|---------------------------|--------------------------------|------------------------|
|  |                           |                                |                        |
| Guinea Conakry   | 30                        | 116,025                        | 113,569                |
| EDF-9  | 23                        | 111,298                        | 110,689                |
| FED/1997/013-658 AIDE A LA DIVERSIFICATION   | 1                         | 29,735                         | 29,735                 |
| FED/2002/016-031 FREETOWN CONAKRY ROAD   | 1                         | 3,000                          | 3,000                  |
| FED/2006/018-302 Facilité de Coopération Technique   | 3                         | 1,476                          | 1,341                  |
| FED/2006/018-346 PRD   | 1                         | 1,872                          | 1,872                  |
| FED/2006/020-729 FREETOWN-CONAKRY HIGHWAY<br>OVERLAYING - CHEF DE FILE SIERRA LEONE 9 ACP SL 21 DEC<br>13503/01        | 1                         | 1,996                          | 1,996                  |
| FED/2007/018-771 Appui institutionnel à l'entretien routier et désenclavement de la Guinée Forestière                  | 10                        | 62,501                         | 62,027                 |
| FED/2007/018-815 Construction pont de FORECARIAH   | 3                         | 8,252                          | 8,252                  |
| FED/2007/018-818 Reconstruction des ponts sur les rivières Day et Ouaou et réhabilitation du pont sur le Milo à Kankan | 3                         | 2,468                          | 2,468                  |
| EDF-10   | 7                         | 4,727                          | 2,881                  |
| FED/2011/022-860 Projet urbain HIMO pour soutenir la consolidation du processus de sortie de crise en Guinée,          | 3                         | 2,896                          | 1,198                  |
| FED/2011/022-882 Programme d'appui à l'Ordonnateur national (PAON 10ème FED)   | 2                         | 1,196                          | 1,192                  |
| FED/2012/023-766 Facilité de Coopération Technique 2   | 2                         | 636                            | 491                    |

| Ivory Coast   | 26 | 82,285 | 21,143 |
|---|----|--------|--------|
| EDF-9   | 14 | 21,425 | 18,093 |
| FED/2004/016-595 Technical Cooperation Facility (TCFI)                                      | 2  | 208    | 208    |
| FED/2006/017-938 PROGRAMME D'URGENCE DE REHABILITATION POST-CRISE PUR III                   | 1  | 59     | 59     |
| FED/2006/018-521 Quatrième programme d'urgence de réhabilitation post-crise (PUR IV)        | 7  | 11,914 | 11,943 |
| FED/2008/020-255 Réhabilitation agricole en zone élaéicoles et cotonnières de Côte d'Ivoire | 4  | 9,244  | 5,883  |
| EDF-10  | 11 | 60,849 | 3,040  |
| FED/2006/018-521 Quatrième programme d'urgence de réhabilitation post-crise (PUR IV)        | 1  | 80     | 80     |
| FED/2008/020-928 FACILITE DE COOPERATION TECHNIQUE  | 1  | 132    | 132    |
| FED/2009/021-309 Programme d'Appui au Commerce et à l'Intégration Régionale (PACIR)         | 2  | 1,342  | 1,342  |
| FED/2011/022-559 Préservation du réseau routier de Côte d'Ivoire                            | 7  | 59,295 | 1,486  |
| BAN   | 1  | 10     | 10     |
| BAN/2004/016-997 CI - ATF 2004  | 1  | 10     | 10     |

| Decision code and decision title per country and budget domain  | Number of contracts | Total<br>contracted<br>('000 €) | Total paid<br>('000 <del>€</del> ) |
|---|---------------------|---------------------------------|------------------------------------|
|   |                     |                                 |                                    |
| Kenya   | 60                  | 262,674                         | 151,485                            |
| EDF-8   | 1                   | 9,835                           | 9,835                              |
| FED/2001/015-739 NORTHERN CORRIDOR REHABILITATION PROGRAMME   | 1                   | 9,835                           | 9,835                              |
| EDF-9   | 30                  | 115,700                         | 107,896                            |
| FED/2001/015-739 NORTHERN CORRIDOR REHABILITATION PROGRAMME   | 6                   | 2,747                           | 2,797                              |
| FED/2003/016-271 NORTHERN CORRIDOR REHABILITATION PROGRAMME (MAI MAHIU - NAIV ASHA - LANET ROAD)  | 16                  | 57,226                          | 57,229                             |
| FED/2004/017-023 Technical Co-operation Facility (TCF)  | 1                   | 202                             | 202                                |
| FED/2006/018-582 Northern Corridor Rehabilitation Programme Phase III   | 7                   | 55,524                          | 47,668                             |
| EDF-10  | 16                  | 132,457                         | 31,422                             |
| FED/2009/021-655 10th EDF- Regional Economic Integration by means of Transport Infrastructure - Regional Roads Component (Merille – Marsabit Road)                                | 2                   | 83,766                          | 27,849                             |
| FED/2009/021-663 Regional Economic Integration by means of Transport Infrastructure -Support to the Road Sector Policy Support Programme 10th EDF (Capacity Building and Studies) | 9                   | 6,979                           | 2,310                              |
| FED/2011/022-951 KENYA/ACP/Regional Economic Integration by means of Transport Infrastructure - Urban Roads   | 2                   | 29,522                          | -                                  |
| FED/2011/022-952 KENYA - Regional Economic Integration by means of Transport Infrastructure - Tourist Roads Component (Galana River Bridge)                                       | 3                   | 12,190                          | 1,263                              |
| DCI-SUCRE   | 13                  | 4,682                           | 2,331                              |
| DCI-SUCRE/2007/019-323 Kenya Annual Action Programme 2007 Accompanying measures for Sugar   | 3                   | 336                             | 336                                |
| DCI-SUCRE/2009/021-090 Annual Action Programme 2009 under the Accompanying Measures for the Sugar Protocol countries for Kenya  | 10                  | 4,346                           | 1,996                              |

| Lesotho  | 22 | 54,172 | 54,053 |
|--|----|--------|--------|
| EDF-8  | 14 | 28,276 | 28,327 |
| FED/1999/014-381 ROAD TRANSPORT INFRASTRUCTURE PROGRAMME   | 14 | 28,276 | 28,327 |
| EDF-9  | 8  | 25,895 | 25,726 |
| FED/2003/016-525 STUDY - UPGRADING & STRENGTHENING PAVED PRIMARY ROAD NETWORK                          | 1  | 536    | 536    |
| FED/2004/016-590 Technical Cooperation Facility (TCF)  | 2  | 330    | 330    |
| FED/2006/018-499 Transport Sector Policy and Institutional Reform Support Programme (TSPIRSP)          | 1  | 7,850  | 7,850  |
| FED/2006/018-685 Upgrading and Strengthening of 110km of the Paved Primary Road Network (A1-A2-A1-B23) | 4  | 17,179 | 17,011 |

| Decision code and decision title per country and budget domain   | Number<br>of<br>contracts | Total<br>contracted<br>('000 €) | Total paid<br>('000 <del>⊜</del> |
|--|---------------------------|---------------------------------|----------------------------------|
| Liberia  | 7                         | 68,681                          | 53,609                           |
| EDF-9  | 3                         | 8,273                           | 8,201                            |
| FED/2006/020-719 TECHNICAL COOPERATION FACILITY  | 1                         | 93                              | 93                               |
| FED/2007/020-795 LIBERIA COUNTY DEVELOPMENT  | 2                         | 8,180                           | 8,108                            |
| EDF-10   | 4                         | 60,408                          | 45,408                           |
| FED/2008/020-995 TECHNICAL COOPERATION FACILITY (TCF - 10 FED)   | 3                         | 408                             | 408                              |
| FED/2009/021-344 Support to the Liberia Reconstruction Trust Fund (LRTF)   | 1                         | 60,000                          | 45,000                           |
| Madagascar   | 90                        | 218,282                         | 216,954                          |
| EDF-8  | 1                         | 11,000                          | 11,000                           |
| FED/2003/016-155 RESEAU NORD DES CHEMINS DE FER (MADARAIL) (22153)   | 1                         | 11,000                          | 11,000                           |
| EDF-9  | 67                        | 200,052                         | 200,419                          |
| FED/2003/016-248 ETUDES DETAILLEES DES ROUTES<br>NATIONALES SECONDAIRES DANS LE SUD DE MADAGASCAR                                    | 4                         | 2,940                           | 2,940                            |
| FED/2003/016-316 DESENCLAVEMENT DES REGIONS DIANA ET SOFIA DNAS LE NORD DE MADAGASCAR  | 9                         | 111,133                         | 111,184                          |
| FED/2003/016-449 FACILITÎ DE COOPÎRATION TECHNIQUE (FCT)   | 1                         | 390                             | 390                              |
| FED/2004/016-589 RÎHABILITATION DU RÎSEAU ROUTIER<br>NATIONAL DANS LE SUD DE MAD AGASCAR   | 13                        | 42,679                          | 43,054                           |
| FED/2005/017-742 REHABILITATION COMPLEMENTAIRE DES ROUTES NATIONALES SUD-EST_  | 11                        | 26,260                          | 26,406                           |
| FED/2006/017-939 DRU-ACCORDS II - APPUI AUX COMUNES ET ORGANISATIONS RURALES POUR LE DEVELOPEMENT DU SUD                             | 21                        | 13,714                          | 13,572                           |
| FED/2007/018-845 Franchissements sur la côte Nord-Est et pistes rurales connexes aux travaux FED sur le réseau routier national Nord | 2                         | 519                             | 519                              |
| FED/2007/020-883 TRAVAUX ROUTIERS POST-CYCLONIQUES SUITE AUX DEGATS INDLALA ET JAYA  | 3                         | 148                             | 117                              |
| FED/2008/019-795 INF - ROUTE DU SUD - REHABILITATION DES PONTS METALLIQUES DU RESEAU ROUTIER NATIONAL                                | 3                         | 2,270                           | 2,238                            |
| EDF-10   | 22                        | 7,230                           | 5,535                            |
| FED/2010/022-592 Travaux de réparation des infrastructures de transport suite aux dégâts de la tempête tropicale Hubert              | 9                         | 5,118                           | 4,678                            |
| FED/2011/022-789 Facilité de coopération technique   | 9                         | 936                             | 676                              |
| FED/2012/023-503 Amélioration de la Sécurité Alimentaire et Augmentation des Revenus Agricoles (ASARA)                               | 2                         | 21                              | 5                                |
| FED/2012/024-076 travaux de réparation des infrastructures suite aux dégâts climatiques  | 2                         | 1,154                           | 176                              |

| Decision code and decision title per country and budget domain   | Number<br>of<br>contracts | Total<br>contracted<br>('000 €) | Total paid<br>('000 €) |
|--|---------------------------|---------------------------------|------------------------|
|  |                           |                                 |                        |
| Malawi   | 113                       | 151,509                         | 100,265                |
| EDF-8  | 13                        | 13,494                          | 13,630                 |
| FED/1997/013-651 ROAD MANAGMENT SUPPORT PROGRAMME  | 8                         | 2,642                           | 2,779                  |
| FED/2000/015-344 LAKESHORE ROAD INFRASTRUCTURE SUPPORT   | 3                         | 7,462                           | 7,462                  |
| FED/2002/014-644 AUGM,PLAFOND-RIDER 2-NOTE M,SILVA DOMINGOS XXXX DD XX/XX/XX   | 2                         | 3,390                           | 3,390                  |
| EDF-9  | 81                        | 65,188                          | 65,174                 |
| FED/1997/013-651 ROAD MANAGMENT SUPPORT PROGRAMME  | 2                         | 97                              | 97                     |
| FED/2000/015-344 LAKESHORE ROAD INFRASTRUCTURE SUPPORT   | 2                         | 250                             | 250                    |
| FED/2002/014-644 AUGM,PLAFOND-RIDER 2-NOTE M,SILVA DOMINGOS XXXX DD XX/XX/XX   | 5                         | 4,827                           | 4,884                  |
| FED/2004/016-569 TECHNICAL COOPERATION FACILITY  | 11                        | 1,475                           | 1,524                  |
| FED/2005/017-761 MALAWI BACKLOG ROAD<br>REHABILITATION AND MAINTENANCE PROGRAMME                                     | 14                        | 36,673                          | 36,256                 |
| FED/2006/018-614 Technical Cooperation Facility 2  | 16                        | 2,012                           | 2,023                  |
| FED/2007/018-869 Institutional Support for Transport Sector Public Bodies  | 19                        | 5,578                           | 5,870                  |
| FED/2007/019-433 Income Generation Public Works Programme - Phase II   | 1                         | 68                              | 68                     |
| FED/2008/019-741 Rural feeder roads programme  | 11                        | 14,208                          | 14,202                 |
| EDF-10   | 18                        | 72,481                          | 21,114                 |
| FED/2005/017-761 MALAWI BACKLOG ROAD REHABILITATION AND MAINTENANCE PROGRAMME  | 2                         | 3,417                           | 1,867                  |
| FED/2008/019-741 Rural feeder roads programme  | 3                         | 2,935                           | 2,851                  |
| FED/2009/021-353 Capacity Development for National Authorising Officer Support Unit in the Ministry of Finance-      | 1                         | 537                             | 314                    |
| FED/2010/021-360 Road Transport Sector Policy Support Programme  | 8                         | 65,101                          | 15,583                 |
| FED/2010/022-019 Technical Cooperation Facility III  | 4                         | 490                             | 500                    |
| DCI-SUCRE  | 1                         | 346                             | 346                    |
| DCI-SUCRE/2007/019-251 Malawi - Sugar Annual Action Plan for 2007 Accompanying Measures for Sugar Protocol Countries | 1                         | 346                             | 346                    |

| Decision code and decision title per country and budget domain  | Number<br>of<br>contracts | Total contracted ('000 €) | Total paid<br>('000 € |
|---|---------------------------|---------------------------|-----------------------|
|   |                           |                           |                       |
| Mali  | 57                        | 279,955                   | 204,469               |
| EDF-9   | 26                        | 144,881                   | 144,881               |
| FED/2004/016-560 APPUI INSTITUTIONNEL ET AMÎNAGEMENT D'ITINÎRAIRES EXISTANTS                                  | 23                        | 78,640                    | 78,640                |
| FED/2004/016-565 CONSTRUCTION DE LA ROUTE BITUMÎE<br>AYOROU-GAO (243KM) - [EN LIAISON AVEC PROJET EN<br>MALI] | 3                         | 66,241                    | 66,241                |
| EDF-10  | 31                        | 135,074                   | 59,588                |
| FED/2008/020-963 DESANCLAVEMENT DU NORD DELTA DU NIGER,APPUI SECT, TRANPORTS                                  | 27                        | 133,900                   | 58,550                |
| FED/2008/020-964 FACILITE DE COOPERATION TECHNIQUE (TCF) 10EME FED  | 3                         | 979                       | 843                   |
| FED/2011/022-804 FACILITE DE COOPERATION TECHNIQUE IV (10ème FED)   | 1                         | 195                       | 195                   |

| Mauritania   | 56 | 193,078 | 149,032 |
|--|----|---------|---------|
| EDF-8  | 8  | 37,038  | 36,295  |
| FED/2002/015-994 RENOUVELLEMENT DU PORT<br>MINERALIER A NOUADHIBOU                       | 8  | 37,038  | 36,295  |
| EDF-9  | 37 | 108,407 | 107,320 |
| FED/2003/016-250 ROUTE ROSSO-BOGHE, LOT 1, ROSSO-<br>LEXEIBA II                          | 5  | 37,652  | 37,652  |
| FED/2004/016-610 FACILITE DE COOPERATION TECHNIQUE (FCT)                                 | 5  | 862     | 862     |
| FED/2005/020-662 ASSISTANCE TECHNIQUE AUPRES DU<br>MET ET DU ENER ADONIS N, 19412        | 3  | 2,022   | 2,022   |
| FED/2007/018-769 Appui à la réforme du sous secteur du transport terrestre en Mauritanie | 10 | 1,105   | 674     |
| FED/2007/018-976 Construction de la route Kaédi-Gouraye                                  | 8  | 66,225  | 65,569  |
| FED/2007/020-787 FACILITE DE COOPERATION TECHNIQUE 2                                     | 6  | 542     | 542     |
| EDF-10   | 11 | 47,633  | 5,417   |
| FED/2010/022-386 Programme d'Appui à la Mise en Œuvre du 10ème FED                       | 8  | 459     | 459     |
| FED/2011/022-437 Réconstruction de la route Nouakchott Rosso , premier allotissement     | 2  | 47,017  | 4,840   |
| FED/2012/023-257 Appui Institutionnel au Secteur des Transports                          | 1  | 156     | 118     |

| Decision code and decision title per country and budget domain  | Number of contracts | Total<br>contracted<br>('000 €) | Total paid<br>('000 €) |
|---|---------------------|---------------------------------|------------------------|
| Morocco   | 24                  | 185,720                         | 152,870                |
| MED   | 14                  | 113,530                         | 111,930                |
| MED/1999/003-327 Rocade Méditerranéenne   | 4                   | 459                             | 459                    |
| MED/2003/005-044 Programme d'appui Budgétaire à la réforme du secteur des Transports au Maroc (PAB Transports)            | 3                   | 93,564                          | 93,564                 |
| MED/2005/017-351 Développement des Provinces du Nord - infrastructures de désenclavement                                  | 6                   | 19,442                          | 17,842                 |
| MED/2005/017-523 MAROC - Programme d'appui à la mise en oeuvre de l'Accord d'Association (PAAA II)                        | 1                   | 66                              | 66                     |
| ENPI  | 10                  | 72,190                          | 40,940                 |
| ENPI/2007/019-548 Community Budget contribution to the NIF - ENPI South Region  | 2                   | 17,800                          | 17,800                 |
| ENPI/2008/019-685 Programme d'Appui au Plan d'Action (P3A III)  | 3                   | 2,874                           | 1,829                  |
| ENPI/2008/020-036 ALLOCATION GLOBALE ENPI<br>COOPERATION SUD 2008   | 1                   | 111                             | 111                    |
| ENPI/2010/021-822 Programme d'appui au désenclavement des populations isolées   | 4                   | 51,404                          | 21,199                 |
| Mozambique  | 50                  | 230,353                         | 189,606                |
| EDF-9   | 38                  | 122,631                         | 114,862                |
| FED/2003/016-244 REHABILITATION OF THE NAMACURRA - RIO LIGONHA ROAD   | 11                  | 69,184                          | 61,372                 |
| FED/2003/016-252 ROAD PERIODIC MAINTENANCE AND CAPACITY BUILDING PROGRAMME  | 8                   | 9,160                           | 9,203                  |
| FED/2004/016-601 RECONSTRUCTION OF CYCLONE DAMAGED SECTIONS OF ROADS IN FIVE PROVINCES                                    | 4                   | 1,850                           | 1,850                  |
| FED/2005/017-763 Construction of bridge over Zambezi river  | 2                   | 24,885                          | 24,885                 |
| FED/2005/017-873 Limpopo railway line rehabilitation of facilities  | 4                   | 4,894                           | 4,894                  |
| FED/2006/018-478 Technical Cooperation Facility II (TCF II)   | 1                   | 176                             | 176                    |
| FED/2006/018-671 Feasibility and detailed study for the rehabilitation/upgrading of the Beira-Machipanda road             | 1                   | 1,164                           | 1,164                  |
| FED/2006/018-678 Feasibility and engineering design and supervision services for the upgrading of the Milange-Mocuba road | 1                   | 1,029                           | 1,029                  |
| FED/2007/018-851 Road Maintenance and Capacity Building   | 6                   | 10,289                          | 10,289                 |
| EDF-10  | 12                  | 107,722                         | 74,743                 |
| FED/2008/020-977 UPGRADING MILANGE-MOCUBA ROAD  | 3                   | 78,945                          | 63,776                 |
| FED/2009/020-998 CONSTRUCTION OF ZAMBEZI BRIDGE - RIDER N,1 TO FA 9364/MOZ  | 1                   | 4,927                           | 4,927                  |
| FED/2009/021-482 Technical Cooperation Facility Mozambique III  | 3                   | 110                             | 110                    |
| FED/2010/021-448 Road Sector Budget Support 2010-2013   | 2                   | 20,147                          | 5,088                  |
| FED/2012/023-168 Technical Cooperation Facility IV  | 2                   | 237                             | 171                    |
| FED/2013/023-473 Integrated Development of Milange – Mocuba Corridor, Zambezia Province                                   | 1                   | 3,356                           | 671                    |

| Decision code and decision title per country and budget domain | Number<br>of<br>contracts | Total contracted ('000 €) | Total paid<br>('000 <del>€</del> |
|--|---------------------------|---------------------------|----------------------------------|
|  |                           |                           |                                  |
| Namibia  | 2                         | 12,117                    | 12,117                           |
| EDF-9  | 2                         | 12,117                    | 12,117                           |
| FED/2004/017-034 Rural Poverty Reduction Programme             | 2                         | 12,117                    | 12,117                           |

| Niger   | 64 | 204,803 | 160,825 |
|---|----|---------|---------|
| EDF-9   | 42 | 111,860 | 112,064 |
| FED/2003/016-280 APPUI AU PROGRAMME DE FORMATION DE L'ASECNA  | 4  | 7,330   | 7,330   |
| FED/2004/016-565 CONSTRUCTION DE LA ROUTE BITUMÎE<br>AYOROU-GAO (243KM) - [EN LIAISON AVEC PROJET EN<br>MALI] | 2  | 15,451  | 15,451  |
| FED/2005/017-807 APPUI INSTITUTIONNEL DU PROGRAMME ROUTIER (AIPR)   | 11 | 3,418   | 3,451   |
| FED/2005/017-875 ENTRETIEN PERIODIQUE DES ROUTES BITUMEES   | 15 | 73,843  | 74,014  |
| FED/2006/017-945 REGION DE L'AIR - CONSTRUCTION DES ROUTES EN TERRE : TRAITEMENT DES POINTS CRITIQUES         | 5  | 11,311  | 11,311  |
| FED/2006/018-357 Programme d'Appui à la Justice et à l'Etat de Droit  | 1  | 47      | 47      |
| FED/2006/018-565 Technical Cooperation Facility   | 4  | 460     | 460     |
| EDF-10  | 22 | 92,943  | 48,761  |
| FED/2008/020-981 INFRASTRUCTURES ROUTIERES 10EME FED  | 22 | 92,943  | 48,761  |

| Decision code and decision title per country and budget domain  | Number of contracts | Total contracted ('000 €) | Total paid<br>('000 <del>€</del> ) |
|---|---------------------|---------------------------|------------------------------------|
|   |                     |                           |                                    |
| Rwanda  | 29                  | 142,590                   | 88,782                             |
| EDF-9   | 15                  | 48,561                    | 47,980                             |
| FED/2003/016-357 DECENTRALISED PROGRAMME FOR RURAL POVERTY REDUCTION  | 1                   | 227                       | 227                                |
| FED/2005/017-449 Facilité de Coopération Technique (TCF)  | 1                   | 36                        | 36                                 |
| FED/2006/018-696 Appui au processus de relance de la CEPGL  | 1                   | 54                        | 54                                 |
| FED/2007/018-836 Rwanda Road Infrastructure Support Programme   | 8                   | 45,884                    | 45,949                             |
| FED/2007/020-812 FACILITE DE COOPERATION TECHNIQUE  | 1                   | 99                        | 99                                 |
| FED/2007/020-884 REHABILITATION DU PONT POIDS<br>LOURDS SUR LA RIVIERE RUZIZI ET VOIRIE URBAINE A<br>CYANGUGU | 3                   | 2,261                     | 1,614                              |
| EDF-10  | 14                  | 94,029                    | 40,802                             |
| FED/2007/018-836 Rwanda Road Infrastructure Support Programme   | 2                   | 930                       | 854                                |
| FED/2008/021-002 TCF III  | 3                   | 195                       | 195                                |
| FED/2009/021-697 Réhabilitation de la section Kigali-Gatuna du Corridor Nord et appui à l'entretien routier   | 3                   | 44,464                    | 29,952                             |
| FED/2010/021-767 Programme de Relance de la CEPGL (Burundi,RDC,Rwanda)  | 5                   | 12,440                    | 3,802                              |
| FED/2013/023-259 SPSP Rural Feeder Roads  | 1                   | 36,000                    | 6,000                              |

| Sao Tome and Principe   | 54 | 23,855 | 17,826 |
|---|----|--------|--------|
| EDF-9   | 30 | 10,746 | 10,616 |
| FED/2004/017-415 APPUI AU SECTEUR ROUTIER NATIONAL  | 22 | 7,868  | 7,738  |
| FED/2006/018-723 Appui au secteur routier de São Tomé e Príncipe (II)   | 7  | 2,786  | 2,784  |
| FED/2007/018-766 Facilité de Coopération Technique FCT bis  | 1  | 93     | 93     |
| EDF-10  | 24 | 13,109 | 7,210  |
| FED/2006/018-723 Appui au secteur routier de São Tomé e Príncipe (II)   | 2  | 54     | 54     |
| FED/2008/021-008 FACILITE DE COOPERATION TECHNIQUE (FCT)  | 4  | 197    | 197    |
| FED/2009/021-383 Programme d'Appui au Secteur des<br>Transports et à la gestion des Finances Publiques à São Tomé e<br>Príncipe PASTFP STP 10 FED | 17 | 12,792 | 6,893  |
| FED/2009/021-521 Soutien à la mise en œuvre de la coopération communautaire prévue par les Accords de Cotonou                                     | 1  | 66     | 66     |

| Decision code and decision title per country and budget domain   | Number<br>of<br>contracts | Total<br>contracted<br>('000 €) | Total paid<br>('000 € |
|--|---------------------------|---------------------------------|-----------------------|
| Senegal  | 49                        | 190,101                         | 185,834               |
| EDF-9  | 23                        | 117,229                         | 116,141               |
| FED/2003/016-280 Appui au programme de formation de l'ASECNA   | 4                         | 3,360                           | 3,360                 |
| FED/2003/016-519 FACILITE DE COOPERATION TECHNIQUE   | 3                         | 835                             | 835                   |
| FED/2005/017-445 REHABILITATION DE LA R20 ET DE RN4  | 3                         | 25,709                          | 25,621                |
| FED/2005/017-867 Réhabilittation route Mbirkalane- Tambacounda   | 5                         | 66,053                          | 65,054                |
| FED/2006/018-644 réhabilitation de la route Kaolack-Mbirkelane   | 3                         | 13,871                          | 13,870                |
| FED/2006/018-674 Appui au Programme de Relance des Activités<br>Economiques et Sociales en Casamance (PRAESC) : Réhabilitation<br>des routes d'accès aux zones agricoles | 4                         | 6,851                           | 6,851                 |
| FED/2007/020-756 CONVENTION FCT II   | 1                         | 550                             | 550                   |
| EDF-10   | 26                        | 72,872                          | 69,693                |
| FED/2005/017-867 Réhabilittation route Mbirkalane- Tambacounda   | 5                         | 11,320                          | 10,112                |
| FED/2006/018-570 Programme spécial des voiries urbaines avec<br>'Haute Intensité de Main d'Oeuvre  | 7                         | 5,148                           | 5,115                 |
| FED/2008/020-934 Réhabilittation route Saint Louis- Rosso  | 8                         | 55,657                          | 53,988                |
| FED/2009/021-521 Soutien à la mise en œuvre de la coopération communautaire prévue par les Accords de Cotonou  | 5                         | 525                             | 345                   |
| FED/2011/022-547 Réhabilitation de la route Passi Sokone   | 1                         | 223                             | 134                   |
| Sierra Leone   | 62                        | 120,640                         | 111,845               |
| EDF-8  | 5                         | 9,853                           | 10,791                |
| FED/2002/016-031 FREETOWN CONAKRY ROAD   | 5                         | 9,853                           | 10,791                |
| EDF-9  | 42                        | 75,851                          | 76,764                |
| FED/1994/007-464 SIERRA LEONE ROADS AUTHORITY SUPPORT PROGRAMME  | 10                        | 4,056                           | 5,053                 |
| FED/2003/016-352 ROAD INFRASTRUCTURE PROGRAMME   | 12                        | 44,911                          | 44,868                |
| FED/2005/017-069 Rehabilitation 650 km feeder roads in 4 districts   | 14                        | 6,384                           | 6,449                 |
| FED/2006/018-490 Freetown-Conakry highway overlaying (phase II)  | 3                         | 19,997                          | 19,888                |
| FED/2007/020-810 TECHNICAL COOPERATION FACILITY II   | 3                         | 505                             | 505                   |
| EDF-10   | 15                        | 34,936                          | 24,290                |
| FED/2003/016-352 ROAD INFRASTRUCTURE PROGRAMME   | 1                         | 3,491                           | 3,114                 |
| FED/2006/018-490 Freetown-Conakry highway overlaying (phase II)  | 1                         | 5,366                           | 5,356                 |
| FED/2008/020-946 INSTITUTIONAL SUPPORT TO SIERRA<br>LEONE ROADS AUTHORITY  | 3                         | 2,738                           | 2,233                 |
| FED/2008/020-999 Technical cooperation facility (TCF) III  | 5                         | 1,237                           | 956                   |
| FED/2010/021-357 Priority Infrastructure Works   | 4                         | 21,108                          | 11,950                |
| FED/2012/023-635 Technical cooperation facility (TCF) IV   | 1                         | 997                             | 681                   |

| Decision code and decision title per country and budget domain   | Number of contracts | Total contracted ('000 €) | Total paid<br>('000 € |
|--|---------------------|---------------------------|-----------------------|
|  |                     |                           |                       |
| Somalia  | 8                   | 35,944                    | 25,988                |
| EDF-9  | 1                   | 10                        | 10                    |
| FED/2006/018-405 SOMALIA RECOVERY PROGRAMME  | 1                   | 10                        | 10                    |
| EDF-10   | 7                   | 35,934                    | 25,978                |
| FED/2008/021-033 EC FLIGHT OPERATION SUPPORT SERVICES  | 3                   | 15,876                    | 15,812                |
| FED/2011/022-639 Operational support (air transport) services  | 3                   | 18,243                    | 9,622                 |
| FED/2011/022-874 Feasibility Study and detailed design for Berbera-Togochale Road ( Berbera- Addis Corridor) | 1                   | 1,814                     | 544                   |
| South Sudan  | 1                   | 188                       | 38                    |
| EDF-9  | 1                   | 188                       | 38                    |
| FED/2012/023-869 Technical Cooperation and Economic Governance Facility (TCEGF)                              | 1                   | 188                       | 38                    |
| Sudan  | 1                   | 179                       | 179                   |
| EDF-10   | 1                   | 179                       | 179                   |
| FED/2007/019-271 Technical Cooperation Facility II (TCF II)  | 1                   | 179                       | 179                   |

| Swaziland  | 12 | 48,310 | 20,931 |
|--|----|--------|--------|
| EDF-9  | 1  | -3     | 33     |
| FED/2003/016-439 CAPACITY BUILDING FOR DEVELOPMENT PLANNING AND PROGRAMME MAN AGEMENT  | 1  | -3     | 33     |
| SUCRE  | 2  | 462    | 462    |
| SUCRE/2006/018-497 Establishment of Unit to coordinate the implementation of Swaziland's National Adaptation Strategy to the EU sugar reform   | 2  | 462    | 462    |
| DCI-SUCRE  | 9  | 47,851 | 20,436 |
| DCI-SUCRE/2008/019-848 Swaziland Annual Action Programme 2008 - Accompanying Measures for Sugar Protocol Countries - Transport Infrastructures | 3  | 16,381 | 12,052 |
| DCI-SUCRE/2010/022-044 Accompanying Measures for Sugar 2010 - Road Transport Infrastructure  | 4  | 10,499 | 2,173  |
| DCI-SUCRE/2011/022-709 Accompanying Measures for Sugar 2011- Improve competitiveness of sugar industry   | 2  | 20,971 | 6,211  |

| Decision code and decision title per country and budget domain                             | Number<br>of<br>contracts | Total<br>contracted<br>('000 €) | Total paid<br>('000 <del>⊜</del> |
|--|---------------------------|---------------------------------|----------------------------------|
| Tanzania   | 66                        | 313,991                         | 258,328                          |
| EDF-8  | 12                        | 111,395                         | 102,747                          |
| FED/1999/014-599 REHABILITATION OF MWANZA ROADS  | 6                         | 29,796                          | 21,148                           |
| FED/2000/015-109 REHABILITATION AND UP-GRADING OF MWANZA BORDER-TINTE AND ISAKA-NZGA ROADS | 5                         | 81,200                          | 81,200                           |
| FED/2003/016-195 REHABILITATION OF ZANZIBAR PORT   | 1                         | 399                             | 399                              |
| EDF-9  | 26                        | 88,916                          | 88,886                           |
| FED/2000/015-109 REHABILITATION AND UP-GRADING OF MWANZA BORDER-TINTE AND ISAKA-NZGA ROADS | 3                         | 30,000                          | 30,000                           |
| FED/2004/016-596 TECHNICAL COOPERATION FACILITY  | 2                         | 72                              | 72                               |
| FED/2004/017-375 REHABILITATION OF MALINDI WHARVES, PORT OF ZANZIBAR                       | 5                         | 28,385                          | 28,385                           |
| FED/2006/017-916 REHABILITATION OF MANDELA ROAD  | 3                         | 27,280                          | 27,280                           |
| FED/2007/018-938 Technical Cooperation Facility 2 (TCF 2)                                  | 5                         | 402                             | 402                              |
| FED/2007/019-264 Institutional Support Project for the Transport Sector                    | 8                         | 2,776                           | 2,747                            |
| EDF-10   | 14                        | 110,857                         | 64,304                           |
| FED/2004/017-375 REHABILITATION OF MALINDI WHARVES, PORT OF ZANZIBAR                       | 1                         | 3,100                           | 3,100                            |
| FED/2006/017-916 REHABILITATION OF MANDELA ROAD  | 2                         | 7,676                           | 7,676                            |
| FED/2008/020-953 Technical cooperation facility  | 6                         | 808                             | 776                              |
| FED/2009/021-210 Road Transport Sector Policy Support Programme (TranSP)                   | 1                         | 51,800                          | 51,800                           |
| FED/2012/023-400 Improvement of Rural Roads in Tanzania                                    | 2                         | 3,274                           | 512                              |
| FED/2012/023-730 Road Transport Sector and Policy Support Programme – Phase II             | 2                         | 44,199                          | 440                              |
| SUCRE  | 3                         | 432                             | 432                              |
| SUCRE/2006/018-421 Accompanying Measures 2006 for the Sugar Protocol Countries             | 3                         | 432                             | 432                              |
| DCI-SUCRE  | 11                        | 2,391                           | 1,958                            |
| DCI-SUCRE/2007/019-063 Tanzania Annual Action Plan 2007<br>Accompanying Measures for Sugar | 5                         | 636                             | 636                              |
| DCI-SUCRE/2008/019-640 Tanzania 2008 Sugar Protocol Accompanying Measures                  | 6                         | 1,754                           | 1,322                            |
| Togo   | 9                         | 2,105                           | 2,104                            |
| EDF-9  | 9                         | 2,105                           | 2,104                            |
| FED/2007/018-857 PROGRAMME D'AMENAGEMENT URBAIN<br>AU TOGO (PAUT)                          | 1                         | 376                             | 375                              |
| FED/2007/018-870 Etudes Préparatoires pour le Projet de Coutournement PAL-RN1 de Lomé      | 8                         | 1,729                           | 1,729                            |

| Decision code and decision title per country and budget domain                 | Number of contracts | Total<br>contracted<br>('000 €) | Total paid<br>('000 €) |
|--|---------------------|---------------------------------|------------------------|
|  |                     |                                 |                        |
| Tunisia  | 3                   | 28,607                          | 28,607                 |
| MED  | 1                   | 47                              | 47                     |
| MED/2002/005-050 Appui à la mise en oeuvre de l'Accord d'Association           | 1                   | 47                              | 47                     |
| ENPI   | 2                   | 28,560                          | 28,560                 |
| ENPI/2007/019-548 Community Budget contribution to the NIF - ENPI South Region | 2                   | 28,560                          | 28,560                 |

| Uganda   | 59 | 367,345 | 313,771 |
|--|----|---------|---------|
| EDF-8  | 12 | 86,451  | 86,457  |
| FED/2000/015-261 STRENGTHENING OF THE NORTHERN CORRIDOR ROUTE  | 7  | 41,322  | 41,329  |
| FED/2002/015-954 KAMPALA NORTHERN BYPASS   | 5  | 45,129  | 45,128  |
| EDF-9  | 31 | 134,423 | 131,588 |
| FED/2000/015-261 STRENGTHENING OF THE NORTHERN CORRIDOR ROUTE  | 2  | 18,978  | 18,978  |
| FED/2002/015-954 KAMPALA NORTHERN BYPASS   | 1  | 5,000   | 5,000   |
| FED/2003/016-438 TECHNICAL COOPERATION FACILITY (TCF) 2004-2009  | 7  | 743     | 933     |
| FED/2004/016-550 TECHNICAL ASSISTANCE TO THE ROAD AGENCY FORMATION UNIT                                      | 5  | 2,941   | 2,941   |
| FED/2006/017-948 RECONSTRUCTION OF PRIORITY SECTIONS OF THE KAMPALA-MBARARA ROAD                             | 4  | 91,146  | 90,775  |
| FED/2006/018-457 Backlog Roads Maintenance Programme (BRMP)  | 4  | 10,638  | 8,981   |
| FED/2006/018-626 Technical Cooperation Facility II   | 6  | 2,084   | 2,084   |
| FED/2007/020-899 POST-FLOODS REHABILITATION OF<br>RURAL ROAD AND SOCIAL INFRASTRUCTURE IN<br>NORTHERN UGANDA | 2  | 2,892   | 1,896   |
| EDF-10   | 16 | 146,471 | 95,726  |
| FED/2006/017-948 RECONSTRUCTION OF PRIORITY SECTIONS OF THE KAMPALA-MBARARA ROAD                             | 1  | 25,000  | 25,000  |
| FED/2008/019-711 Ugandan Road Sector Policy Support Programme - Capacity Development Component               | 4  | 8,128   | 6,310   |
| FED/2008/020-220 Technical Cooperation Facility III  | 7  | 627     | 591     |
| FED/2009/021-504 Northern Corridor Route Improvement Project: Mbarara - Ntungamo - Katuna                    | 4  | 112,717 | 63,825  |

| Decision code and decision title per country and budget domain  | Number<br>of<br>contracts | Total contracted ('000 €) | Total paid<br>('000 €) |
|---|---------------------------|---------------------------|------------------------|
|   |                           |                           |                        |
| Zambia  | 68                        | 198,402                   | 139,657                |
| EDF-8   | 6                         | 10,473                    | 10,473                 |
| FED/2002/015-858 REHABILITATION OF LIVINGSTONE AND LUSAKA AIRPORTS AIRPORT RECONSTRUCTION AND REHABILITATION    | 6                         | 10,473                    | 10,473                 |
| EDF-9   | 41                        | 110,454                   | 97,013                 |
| FED/2002/015-858 REHABILITATION OF LIVINGSTONE AND LUSAKA AIRPORTS AIRPORT RECONSTRUCTION AND REHABILITATION    | 5                         | 1,344                     | 1,344                  |
| FED/2003/016-242 REHABILITATION OF KAZUNGULA PONTOONS   | 3                         | 14                        | 14                     |
| FED/2003/016-534 FEASIBILITY STUDY "REHABILITATION AND MAINTENANCE OF FEEDER ROADS IN ZAMBIA                    | 1                         | 471                       | 471                    |
| FED/2004/017-416 PERIODIN MAINTANANCE OF TRUNK, MAIN AND DISTRICT ROADS   | 23                        | 95,284                    | 82,010                 |
| FED/2007/019-642 Rehabilitation of the Zimba-Livingstone Road   | 7                         | 13,191                    | 13,024                 |
| FED/2008/019-727 Technical Cooperation Facility II (TCF II)   | 2                         | 151                       | 151                    |
| EDF-10  | 16                        | 76,315                    | 31,010                 |
| FED/2008/020-974 SECOND SECTOR POLICY SUPPORT PROGRAMME CRIS REF, 2008/199-08                                   | 3                         | 31,690                    | 390                    |
| FED/2009/021-433 Technical Cooperation Facility (TCF) III   | 3                         | 177                       | 152                    |
| FED/2010/021-973 Aviation Sector Support Programme  | 3                         | 2,013                     | 1,210                  |
| FED/2010/022-409 Rehabilitation of the Great East Road (T4)   | 7                         | 42,436                    | 29,258                 |
| SUCRE   | 1                         | 130                       | 130                    |
| SUCRE/2006/018-531 Accompanying measures 2006 for Sugar Protocol countries - Zambia                             | 1                         | 130                       | 130                    |
| DCI-SUCRE   | 4                         | 1,030                     | 1,030                  |
| DCI-SUCRE/2007/019-090 Accompanying measures 2007-2010 for Sugar Protocol countries - Zambia                    | 4                         | 1,030                     | 1,030                  |
| Zimbabwe  | 2                         | 10,357                    | 8,122                  |
| 0 DCI-SUCRE   | 2                         | 10,357                    | 8,122                  |
| DCI-SUCRE/2010/022-022 Sugar Facility AAP 2010 - Zimbabwe   | 1                         | 3,158                     | 2,826                  |
| DCI-SUCRE/2012/023-614 Zimbabwe Annual Action Programme 2012 Accompanying Measures for Sugar Protocol Countries | 1                         | 7,199                     | 5,296                  |
|   |                           |                           |                        |

| Decision code and decision title per country and budget domain  | Number<br>of<br>contracts | Total<br>contracted<br>('000 €) | Total paid<br>('000 €) |
|---|---------------------------|---------------------------------|------------------------|
|   |                           |                                 |                        |
| Regional  | 79                        | 119,873                         | 93,841                 |
| ENPI  | 1                         | 5,200                           | -                      |
| ENPI/2011/023-086 EU Budget contribution to the NIF (2011-2013) - ENPI South Region   | 1                         | 5,200                           | -                      |
| EDF-8   | 2                         | 2,948                           | 2,948                  |
| FED/2000/015-110 SOUTHERN AFRICAN DEVELOPMENT<br>COMMUNITY (SADC) REGIONAL INTEGRATION AND<br>CAPACITY BUILDING PROJECT                                     | 1                         | 73                              | 73                     |
| FED/2000/015-229 PROJET NTEM - AMENAGEMENT DE LA REGION DES TROIS FRONTIERES  | 1                         | 2,875                           | 2,875                  |
| EDF-9   | 46                        | 80,065                          | 72,441                 |
| FED/1998/014-017 APPUI INTEGRAT, ECONOM, REGION, AFRIQUE CENTRALE VOLET INFRA   | 1                         | 193                             | 193                    |
| FED/2003/016-280 APPUI AU PROGRAMME DE FORMATION DE L'ASECNA  | 6                         | 3,248                           | 3,248                  |
| FED/2004/017-423 APPUI TECHNIQUE A LA CEDAEAO POUR<br>LA FACILITATION DES TRANSP ORTS EN AFRIQUE DE<br>L'OUEST  | 3                         | 1,360                           | 1,518                  |
| FED/2005/017-790 FASTRAC PROGRAMME DE FACILITATION DES TRANSPORTS EN AFRIQUE CENTRALE   | 15                        | 5,145                           | 4,919                  |
| FED/2006/017-947 PROJET DE FACILITATION DES TRANSPORTS  | 14                        | 47,684                          | 40,496                 |
| FED/2006/018-358 Sector Policy Support for a programme of Infrastructure Development to improve access to St Helena, Ascension and Tristan da Cunha Islands | 1                         | 17,674                          | 17,674                 |
| FED/2006/018-696 Appui au processus de relance de la CEPGL  | 1                         | 87                              | 87                     |
| FED/2007/019-094 EU – Africa Partnership on Infrastructure, Preparatory Actions and Studies   | 3                         | 4,327                           | 3,958                  |
| FED/2007/020-758 TCF - TECHNICAL COOPERATION FACILITY II  | 1                         | 4                               | 4                      |
| FED/2007/020-791 TCF 3 - SADC REQUEST OF 18/04/2007 - REF: SADC/11/014/2  | 1                         | 343                             | 343                    |
| EDF-10  | 19                        | 19,419                          | 13,041                 |
| FED/2006/017-947 PROJET DE FACILITATION DES TRANSPORTS  | 1                         | 2,300                           | 2,295                  |
| FED/2009/021-179 EU-Africa Partnership on Infrastructure<br>Support to Sub-Saharan Africa Transport Policy Programme –<br>Development Plan 2 (SSATP-DP2)    | 2                         | 7,795                           | 7,415                  |
| FED/2009/021-525 Technical Cooperation Facility   | 2                         | 281                             | 231                    |
| FED/2009/021-528 Facilité de coopération technique régionale III  | 1                         | 200                             | 199                    |
| FED/2009/021-687 Technical Cooperation Facility Intra-ACP 10th EDF  | 2                         | 141                             | 141                    |
| FED/2010/021-767 Programme de Relance de la CEPGL   | 1                         | 1,900                           | 741                    |

| (Burundi,RDC,Rwanda)  |      |           |           |
|---|------|-----------|-----------|
| FED/2011/022-302 TECHNICAL COOPERATION FACILITY   | 2    | 118       | 127       |
| FED/2011/022-377 Programme d'Appui au Commerce et à l'Intégration Economique (PACIE)  | 1    | 2,200     | 717       |
| FED/2011/022-796 Support to the air transport sector and satellite service applications in ACP  | 5    | 4,200     | 1,015     |
| FED/2012/022-798 Support to the maritime transport sector in Africa   | 1    | 10        | 10        |
| FED/2013/024-243 Study Facility in the Field of the EU Development Policy and Sectoral and Thematic Strategies  | 1    | 274       | 150       |
| IFS   | 10   | 12,023    | 5,411     |
| IFS/2007/019-648 Setting-up of an Expert Support Facility covering Articles 4(1) and 4(2) of the Instrument for Stability regulation  | 2    | 448       | 448       |
| IFS/2008/019-780 IFS Support Expenditure Programme 2008   | 1    | 9         | 9         |
| IFS/2008/020-274 Annual Action Programme covered by the programming documents 'Strategy paper 2007-2011' and the 'Indicative Programme 2007-2008' for the Instrument for Stability for 2008 (Priority 2, Article 4,1)       | 1    | 314       | 314       |
| IFS/2009/021-558 Annual Action Programme covered by the programming documents 'Strategy Paper 2007-2011' and by the 'Indicative Programme 2009-2011' for the Instrument for Stability for 2009 (Priority 2, Article 4(1))   | 2    | 4,088     | 3,591     |
| IFS/2010/022-367 Annual Action Programme covered by the programming documents 'Strategy Paper 2007-2011' and by the 'Indicative Programme 2009-2011' for the Instrument for Stability for 2010 (Priority 2, Article 4(1))   | 1    | 400       | 150       |
| IFS/2011/023-136 Annual Action Programme covered by the programming documents 'Strategy Paper 2007-2011' and by the 'Indicative Programme 2009-2011' for the Instrument for Stability for 2011 (Priority 2, Article 4(1))   | 2    | 4,763     | 898       |
| IFS/2012/023-878 Annual Action Programme covered by the programming documents 'Strategy Paper 2012 - 2013' and by the 'Indicative Programme 2012-2013' for the Instrument for Stability for 2012 (Priority 2, Article 4(1)) | 1    | 2,000     | -         |
| ADM-MULTI   | 1    | 218       | -         |
| ADM-MULTI/2013/024-802 Administrative support 2013 for<br>Energy measures under DCI Regulation  | 1    | 218       | -         |
|   |      |           |           |
| Grand total EU transport sector funding 2005-2013   | 1813 | 6,010,540 | 4,802,450 |



P.O. Box 4175 3006 AD Rotterdam The Netherlands

Watermanweg 44 3067 GG Rotterdam The Netherlands

T +31 (0)10 453 88 00 F +31 (0)10 453 07 68 E netherlands@ecorys.com

W www.ecorys.nl

Sound analysis, inspiring ideas