# Global Gateway Strategy.

BRAND GUIDELINES

#### TABLE OF CONTENTS

MISSION	3
VISION	3
VALUES	3
BRAND	3
TONE OF VOICE	4
TAGLINES	5
SOCIAL MEDIA	5
PHOTOGRAPHY	6
VIDEO	7
VISUAL STYLE	8
LOGO	8
COLOUR PALETTE	10
TYPOGRAPHY	11
SHAPES	11
DOS AND DON'TS	12
CO-BRANDING OPTIONS	14
CO-BRANDING WITH TEAM EUROPE	15
CO-BRANDING WITH PRIVATE SECTOR	17

E	EXAMPLES '	
	ROLL-UPS	18
	INFOGRAPHICS	19
	FACTSHEETS	20
	SOCIAL MEDIA VISUALS	21
	WEB BANNERS	22
	BACKDROPS	23
	PRESENTATIONS	24

#### **MISSION**

**Global Gateway is building sustainable and trusted connections that work for people and the planet.** It helps to tackle the most pressing global challenges, from fighting climate change, to improving health systems, and boosting competitiveness and security of global supply chains.

Global Gateway aims to mobilise up investments through a Team Europe approach, bringing together the EU, its Member States and their financial and development institutions. It seeks a transformational impact in the digital, climate and energy, transport, health, and education and research sectors.

In the Western Balkans and in the neighbourhood regions Global Gateway is implemented through Economic and Investment Plans.

#### VISION

In a changing world, trusted and equal partnerships matter.

Our Global Gateway vision is based on strategic, mutually beneficial, and sustainable connections between the EU and partner countries. It is the EU's positive offer to its partners, with the desire to reduce strategic dependencies and boost the competitiveness and security of global supply chains.

By scaling up high quality investments, we will support partner countries to achieve a fair, green and digital transition.

# \* \* \* \* \* \* \*

#### **VALUES**

We stand by our values – values we share with our partners around the world.

These are the basis for all our work.

**Sustainability:** We are investing in building a better world for all. This means focusing on sustainability in all its dimensions: social, environmental, economic and political.

**Partnership:** We believe in the power of partnership, and work hand-in-hand with our partners globally, regionally, nationally and locally.

**Equality:** Projects and investments will be fairly and equally accessible and will be inclusive, notably in terms of gender equality.

**Transparency:** We aim to invest in projects that work for people. To succeed in sustainable investment, projects will be implemented with high standards, transparency and good governance.

#### **BRAND**

Global Gateway should be promoted as a brand. The brand of Global Gateway can be used by various communities, organisations, institutions, Team Europe actors, local communities and businesses for independent activities outside initiatives and financial involvement of the European Commission. It can be used also in combination with relevant national or multilateral brands (see cobranding section).

From the Global Gateway Communication:

"Global Gateway will aim at mobilising investments of up to €300 billion between 2021 and 2027. **It will do so under one brand, taking a Team Europe approach** - bringing together resources of the EU, Member States, European financial institutions and national development finance institutions"



#### **TONE OF VOICE**

Working towards the Global Gateway mission around the world means communicating with different audiences, via different channels and adopting different tactics. Whatever the audience and medium we use, our tone of voice is consistent.

Our tone of voice is: decisive, communicates positive progress, and inspires further action.

The focus will be on simple, clear and understandable messages, emphasising positive cases of the European Union's and its partners', values and work, based on concrete people to people exchange. It will reinforce Global Gateway's priorities by demonstrating that progress is possible together, and that tangible, mutually beneficial and sustainable results are achievable.

**Decisive:** The EU and its partners are the driving force behind Global Gateway's offer of positive change. Our messages should be decisive and demonstrate our position which is firm and positive.

"We must"

"We are convinced"

"Relentless"

"It will"

**Communicates positive progress:** Our messaging shows positive change and focuses on our objectives, bringing forward the constructive and sustainable results of Global Gateway initiatives.

"We are building"

"Creating opportunities"

"Towards a better future"

"Transforming"

**Inspires further action:** Global Gateway is a driver of change, enabling investment, job creation, exchanges, and inspiring positive transformation.

"Empower"

"Drive sustainable change"

"Inspire"







#### **TAGLINES**





#### **SOCIAL MEDIA**

Please use the Global Gateway social media templates.

The shapes should be combined with photos depicting either people or infrastructure. The photos including people should consist of portraits or people in action, in natural poses, avoiding studio shots that look rehearsed. The shapes should interact with the objects and people but must not cover their faces.

The shapes can be integrated in photos showcasing projects, infrastructure, landscapes. The shapes can be one solid colour, or a gradient. There must be sufficient contrast between the shape and background.

Always include hashtags: **#GlobalGateway #TeamEurope** and **#EIP** (for EU Neighbourhood and the Western Balkans)



#### **PHOTOGRAPHY**

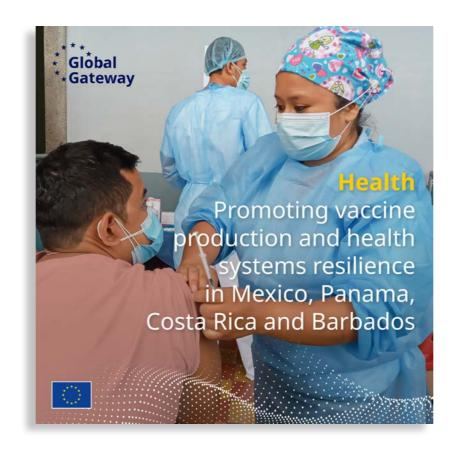
Photography is a powerful tool to help tell a story. We look at the world with a journalistic, non-orchestrated and investigative eye.

Whether through a single shot or a series of photos, it can capture people's attention and invoke emotion in the viewer. We understand that sincere topics only get noticed thanks to emotional imagery.

The shapes should be combined with photos depicting either people or infrastructure.

The photos including people should consist of portraits or people in action, in natural poses, avoiding studio shots that look rehearsed. The shapes should interact with the objects and people, but must not cover their faces.

A collection of photography with the Global Gateway visual identity is available on the <u>EC Audiovisual Portal</u>.









#### **VIDEO**

People are visual beings, and video continues to rise in importance as a medium for communication. Viewers retain more of the message when they watch it in a video, compared to when they read it in text, meaning video plays an important role in communicating both intention and impact.

Whether human-centred or information-driven, videos should lead with values and emotion first to capture the viewer.

Global Gateway video outro should close all videos related to Global Gateway.

Global Gateway logo with animated elements, outro, and other visual assets are available on the <u>Global Gateway communication resources website</u>.

A collection of videos with the Global Gateway visual identity is available on the EC Audiovisual Portal.





#### **VISUAL STYLE**

The Global Gateway visual style inspires modernity and action, the wave shape represents connections between people and connectivity to achieve progress.

LOGO

**POSITIVE VERSION** 





**NEGATIVE** VERSION



The logo exists in several colours, but **the two main versions are dark blue and white**. The other versions of the logo can be used, however the logo must always be in **high-contrast with the background**, so it can be fully visible.

#### **Logo** safe area



#### Logo & the EU emblem



The EU emblem must be the same height as the text in the Global Gateway logo. The two elements must both appear on every type of visual.

Global Gateway logo is available on the Global Gateway communication resources website.

The logo and the EU emblem must always both appear. Make sure that you always ensure high visibility between the logo/EU emblem and the background. The logo always has to appear first, followed by the EU emblem. There are two options on how to place them on visuals.


**Option A:** the logo and the EU emblem are aligned on the top of the visual. The logo is placed top left and the EU emblem top right.

**Option B:** the logo and the emblem are aligned to the left. The logo is placed top left and the EU emblem bottom left.

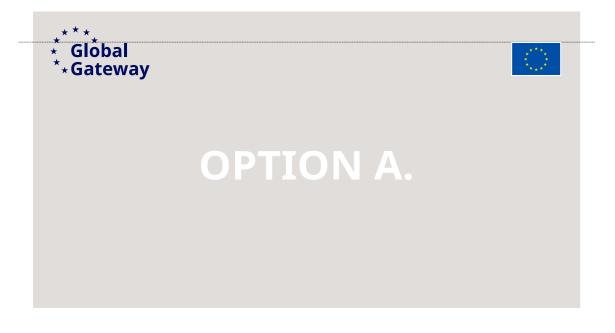
#### **Square** visuals

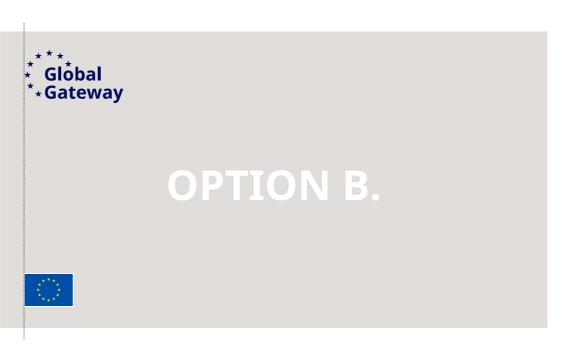


#### **Vertical** visuals




#### **Horizontal** visuals



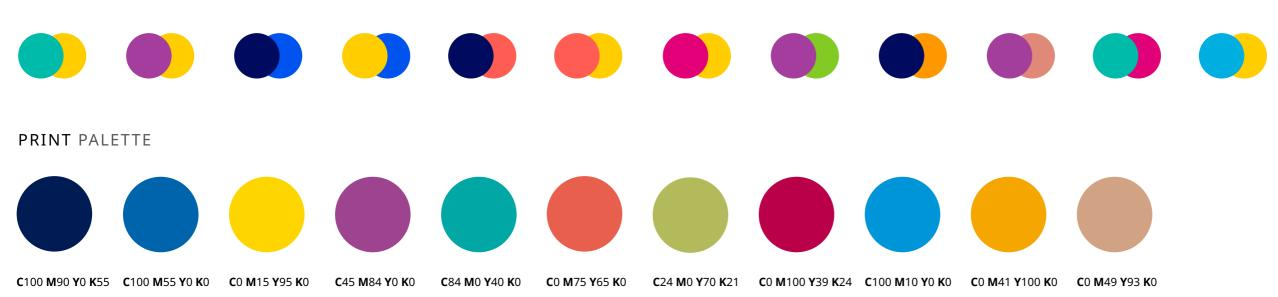


#### **COLOUR PALETTE**

#### DIGITAL PALETTE



#### COLOUR COMBINATIONS EXAMPLES



#### **TYPOGRAPHY**

TITLES - NOTO SANS BOLD

Titles.

Titles.


Titles.

**BODY TEXT - NOTO SANS** 

**Downloading link:** https://fonts.google.com/noto/specimen/Noto+Sans


**Other font option** (only if Noto font is not accessible) - ARIAL

#### SHAPES





#### DOS AND DON'TS



#### **DOS AND DON'TS**









The EU emblem is not the same height as the title of the Global Gateway logo, and both elements are not aligned.



The EU emblem is missing - it always has to appear with the Global Gateway logo.



The shape covers the face and doesn't interact with the subject.

#### **CO-BRANDING OPTIONS**

In case of co-branding, the partners logo(s) should appear next to the EU emblem, respecting the safe area (size of the circle of stars from the EU emblem).


All logos should have equal and balanced visual weight and be aligned with each other horizontally.

#### **Square** visuals





#### **Vertical** visuals





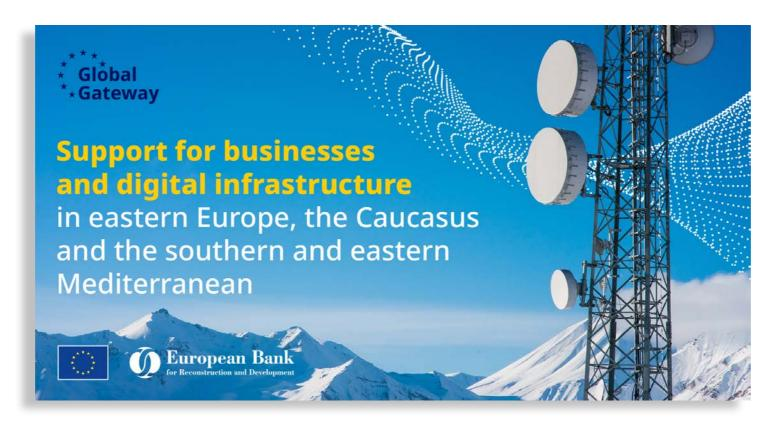
#### **Horizontal** visuals





#### **CO-BRANDING WITH TEAM EUROPE**

In case of co-branding with Team Europe actors, the EU Member State flag or the EU Member State implementing agency logo can be placed to the right of the EU flag, in alignment with the Global Gateway logo. Either the EU Member State flag or the EU Member State implementing agency logo can be used, but not both.

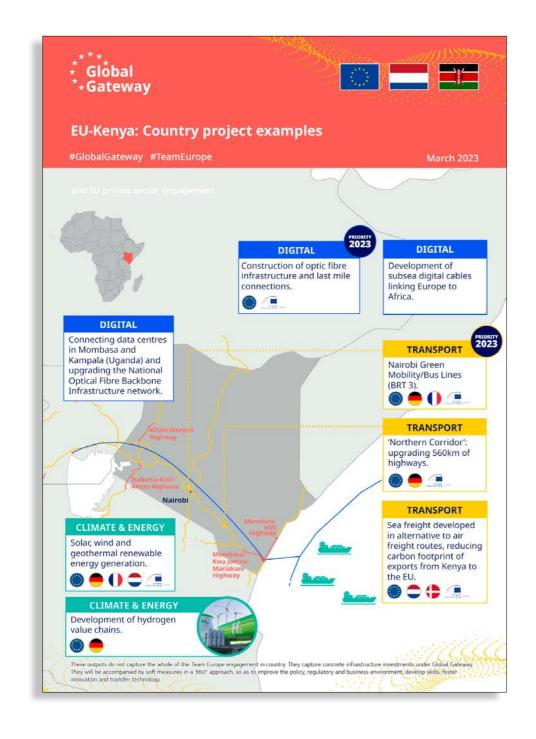


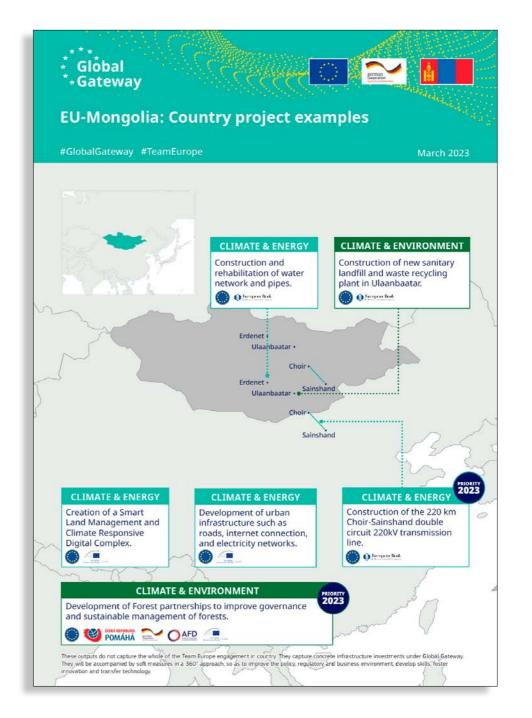




#### **CO-BRANDING WITH TEAM EUROPE**

In case of co-branding with an EU Member State and an external partner country, the partner country flag should appear last (after the EU Member State flag/EU Member State implementing agency logo).





#### CO-BRANDING WITH PRIVATE SECTOR

In case of co-branding with private sector companies, the private sector logo(s) should appear at the bottom of the visual, respecting the safe area (size of the circle of stars from the EU emblem).

All logos should have equal and balanced visual weight and be aligned with each other horizontally.


#### **Square** visuals






#### **Vertical** visuals






#### **Horizontal** visuals



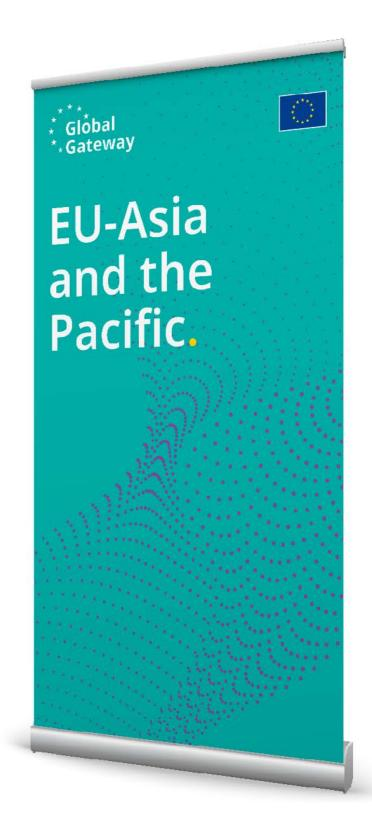


#### **EXAMPLES**

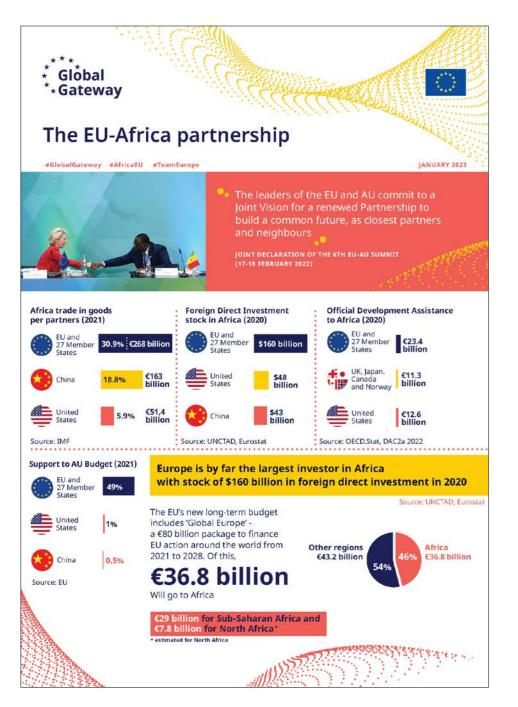
#### **ROLL-UPS**



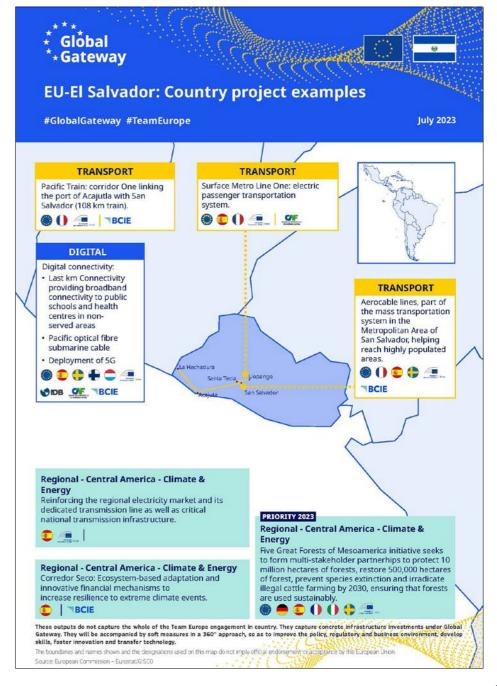




#### **INFOGRAPHICS**







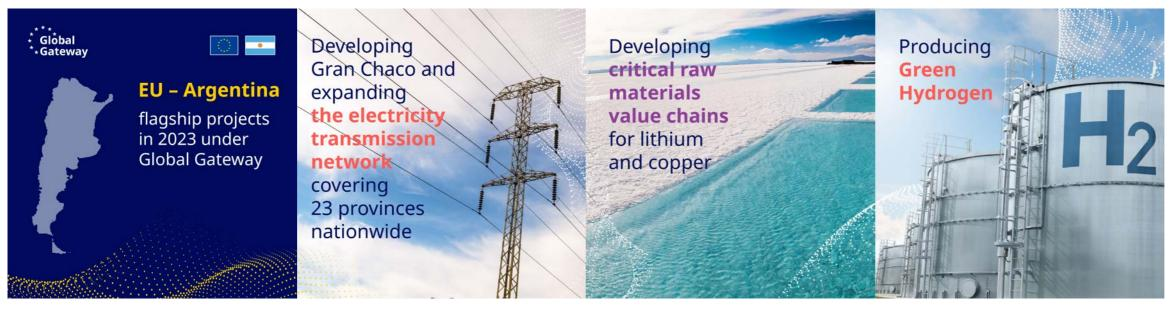
#### **FACTSHEETS**







#### **SOCIAL MEDIA VISUALS**













#### **WEB BANNERS**



#### **BACKDROPS**











#### **PRESENTATIONS**






## Team Europe Initiative - Philippines Digital Connectivity.

Objective: establish a Copernicus national site to archive satellite data and foster data access, storing, processing and exchange among Philippines authorities, to tackle disaster risk management and climate change. The TEI will enhance connectivity for better access to Copernicus and extend the national mirror site to a regional mirror site in South-East Asia

Beneficiary: Philippines

Financed actions: improve internet connection through acquiring Indefeasible Rights of Use on existing or new fibre submarine cables

EU contribution: €34 million



### Sustainable.

Establishing links with other energy systems and markets consistent with the renewable energy transition



Please use the Global Gateway PowerPoint presentation template.